



FLEURCO INC. USA EAST Tel: 856.778.0110 | Toll Free: 1.888.568.2121 | Fax: 1.888.854.1020 FLEURCO INC. **USA MIDWEST** Tel: 630.607.0847 | Toll Free: 1.888.263.3651 | Fax: 331.225.2549 FLEURCO INC. **USA WEST** Tel: 562.368.8800 | Toll Free: 1.877.413.2880 | Fax: 562.368.8812







INTRODUCTION6-7





HALO PLUS Bathroom mirror 8-9



HALO PLUS OBLONG Bathroom mirror10-11



ARTUS Framed bathroom mirror...12-13



MAGNA Framed oblong bathroom mirror......14-15



HALO Bathroom mirror16-17



PANDORA ... **18**-19 Mirror.....



SOLIS Framed bathroom mirror..20-21



VIZO Freestanding LED cosmetic mirror......22-23



VIZO Wall mount LED cosmetic mirror24-25





FEATURES + BENEFITS.....



SINGLE VIEW Single panel medicine cabinet.......32-33



BI-VIEW Double panel medicine cabinet34-35



US | 05-2024







US | 05-2024



FEATURES + BENEFITS
HALO SINGLE VIEW Single panel medicine cabinet42-43
HALO BI-VIEW Double panel medicine cabinet44-45
HALO TRI-VIEW Triple panel medicine cabinet46-47
HALO TALL VIEW48-49

-1-1	FEATURES	51-52
	DISPLAY OPTIONS	53
	STRK Floating countertop	54-55
100	STEK Wall-mounted frame & countertop	56-57
	STRK Freestanding frame & countertop	58-59
	OPTIONAL DRAINS & PIPESSPECIFICATIONS	

ADDITIONAL GLASS SHELVES.....



..50





See yourself in the best light with Fleurco's modern LED bathroom mirrors. Available in a multitude of shapes and sizes, our mirrors add a beautiful touch to your space that is both practical and stylish.



Kelvin (K) is a unit of measurement used to describe the hue of a specific light source. This is not necessarily related to the heat output of the light source but rather the color of the light output. Kelvin values below 3500K will have a warmer, yellowish hue. Values between 3500K and 4500K will be in the white hue range. All values higher than 4500K will tend to have a more bluish hue. The promining contact the properties of the properties of the properties. move away from the white hue's range. Daylight typically falls into the 5000-6000K range.

Lumens (Im) is the measure of the total quantity of visible light emitted by a source.



HALO PLUS BATHROOM MIRROR



MODEL	SIZE	DEFOGGER*	PRICE
MHAPR2424	ø 24"	Single centered	\$669
MHAPR3030	ø 30"	Single centered	\$740
MHAP1836	18" W x 36" H	Single centered	\$714
MHAP2136	21" W x 36" H	Single centered	\$759
MHAP2436	24" W x 36" H	Single centered	\$841
MHAP3036	30" W x 36" H	Single centered	\$1,081
MHAP3636	36" W x 36" H	Single centered	\$1,151
MHAP4236	42" W x 36" H	Double centered	\$1,238
MHAP4836	48" W x 36" H	Double centered	\$1,344
MHAP5436	54" W x 36" H	Double split	\$1,432
MHAP6036	60" W x 36" H	Double split	\$1,544
MHAP7224	72" W x 24" H	Double split	\$1,371
MHAP7236	72" W x 36" H	Double split	\$1,717

*Defogger pad may be off-centred if mirror orientation is changed For technical drawings, see page 27

TECHNICAL SPECS


MODEL	LUMENS	KELVIN	WATTS	INPUT
MHAPR2424	0-1003 lm	CCT 2700-6500 K	33W	120V AC, 50/60Hz
MHAPR3030	0-1298 lm	CCT 2700-6500 K	61W	120V AC, 50/60Hz
MHAP1836	0-1050 lm	CCT 2700-6500 K	66W	120V AC, 50/60Hz
MHAP2136	0-1624 lm	CCT 2700-6500 K	68W	120V AC, 50/60Hz
MHAP2436	0-1711 lm	CCT 2700-6500 K	70W	120V AC, 50/60Hz
MHAP3036	0-1889 lm	CCT 2700-6500 K	73W	120V AC, 50/60Hz
MHAP3636	0-2066 lm	CCT 2700-6500 K	77W	120V AC, 50/60Hz
MHAP4236	0-2243 lm	CCT 2700-6500 K	116W	120V AC, 50/60Hz
MHAP4836	0-2420 lm	CCT 2700-6500 K	119W	120V AC, 50/60Hz
MHAP5436	0-2597 lm	CCT 2700-6500 K	123W	120V AC, 50/60Hz
MHAP6036	0-2804 lm	CCT 2700-6500 K	127W	120V AC, 50/60Hz
MHAP7224	0-2804 lm	CCT 2700-6500 K	127W	120V AC, 50/60Hz
MHAP7236	0-3158 lm	CCT 2700-6500 K	134W	120V AC, 50/60Hz







US | 05-2024



HALO PLUS



Energy-efficient LED lights with adjustable color temperatures

Defogger pad included

Can be installed vertically or horizontally

5mm copper-free mirror

Aluminum frame for easy installation

Safety film backing

ON-OFF touch switch with built-in dimmer

Touch button to navigate between pre-set light color temperatures (2700K-4500K-6500K)

Installation with plug

Available in multiple sizes





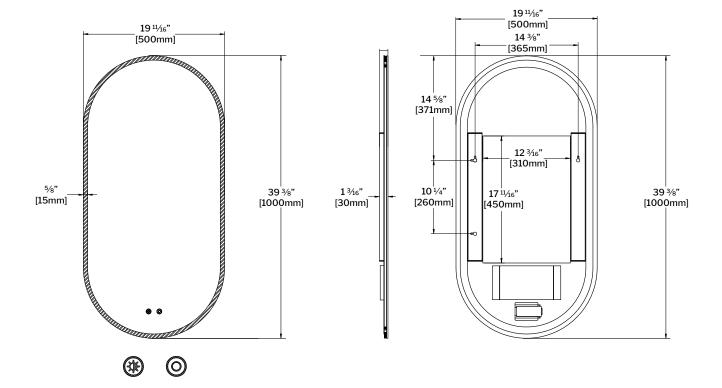


MODEL	SIZE	DEFOGGER*	PRICE
MHAP02039	20" W x 39" H	Single centered	\$740

^{*}Defogger pad may be off-centred if mirror orientation is changed

TECHNICAL SPECS

MODEL	LUMENS	KELVIN	WATTS	INPUT
MHAP02039	0-1220 lm	CCT 2700-6500 K	53W	120V AC, 50/60Hz











US | 05-2024



HALO PLUS OBLONG



Energy-efficient LED lights with adjustable color temperatures

Defogger pad included

Can be installed vertically or horizontally

5mm copper-free mirror

Aluminum frame for easy installation

Safety film backing

ON-OFF touch switch with built-in dimmer

Touch button to navigate between pre-set light color temperatures (2700K-4500K-6500K)

Installation with plug



ye

ARTUS BATHROOM MIRROR

You must indicate finish code in "F" field: Chrome 11, Brushed Nickel 25, Satin White 18, Satin Black 33, Brushed Gold 12, Gun Metal 15

MODEL	SIZE	DEFOGGER*	PRICE
MFA2136 - F	21" W x 36" H	Single centered	\$855
MFA2436- F	24" W x 36" H	Single centered	\$894
MFA3036- F	30" W x 36" H	Single centered	\$974
MFA3636- F	36" W x 36" H	Single centered	\$1,052
MFA4236- F	42" W x 36" H	Double split	\$1,253
MFA4836- F	48" W x 36" H	Double split	\$1,333
MFA5436- F	54" W x 36" H	Double split	\$1,411
MFA6036- F	60" W x 36" H	Double split	\$1,488
MFA7224- F	72" W x 24" H	Double split	\$1,402
MFA7236- F	72" W x 36" H	Double split	\$1,644

*Defogger pad may be off-centred if mirror orientation is changed For technical drawings, see page 28



Chrome 11



Brushed Nickel 25



Satin White 1



Brushed Gold 1



Satin Black 33 (black finish will vary by mirror series)



Gun Metal 1

TECHNICAL SPECS


MODEL	LUMENS	KELVIN	WATTS	INPUT
MFA2136	0-1770 lm	CCT 3000-6500 K	52W	100-240V AC, 50/60Hz
MFA2436	0-1860 lm	CCT 3000-6500 K	54W	100-24V AC, 60/60Hz
MFA3036	0-2050 lm	CCT 3000-6500 K	57W	100-240V AC, 50/60Hz
MFA3636	0-2230 lm	CCT 3000-6500 K	59W	100-24V AC, 60/60Hz
MFA4236	0-2400 lm	CCT 3000-6500 K	88W	100-240V AC, 50/60Hz
MFA4836	0-2600 lm	CCT 3000-6500 K	91W	100-24V AC, 60/60Hz
MFA5436	0-2780 lm	CCT 3000-6500 K	94W	100-240V AC, 50/60Hz
MFA6036	0-2960 lm	CCT 3000-6500 K	96W	100-240V AC, 50/60Hz
MFA7224	0-2960 lm	CCT 3000-6500 K	96W	100-240V AC, 60/60Hz
MFA7236	0-3320 lm	CCT 3000-6500 K	102W	100-240V AC, 60/60Hz



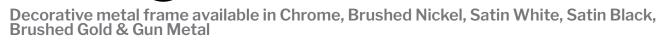








ARTUS



Energy-efficient LED lights with adjustable color temperatures

Can be installed vertically or horizontally

Defogger pad with automatic shut-off for energy conservation included

5mm copper-free mirror

Safety film backing

ON-OFF touch switch with built-in dimmer

Touch button to navigate between pre-set light color temperatures (3000K-4500K-6500K) Hardwired installation - the frame is hung on a wall-mounted bracket

Available in multiple sizes



NEW MAGNA BATHROOM MIRROR

MODEL	SIZE	FINISH	DEFOGGER*	PRICE
MFM02039-33	20" W x 39" H	Matte Black	Single centered	\$869
MFM02039-12	20" W x 39" H	Brushed Gold	Single centered	\$869
1011 10102033 12	20 11 11	Diasilea dola	Single centered	Ψ000

^{*}Defogger pad may be off-centred if mirror orientation is changed

TECHNICAL SPECS

MODEL

MFM02039

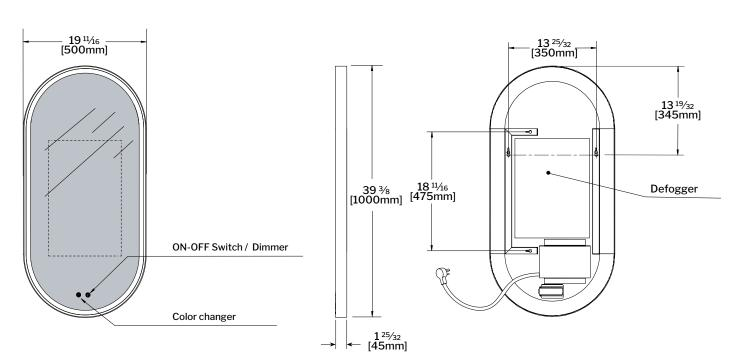


(black finish will vary by mirror series)





Brushed Gold 12













MAGNA NEW

Oblong shaped decorative metal frame available in Brushed Gold & Matte Black finishes **Energy-efficient LED lights with adjustable color temperatures**

Can be installed vertically or horizontally

Defogger pad included

5mm copper-free mirror

Safety film backing

ON-OFF touch switch with built-in dimmer

Touch button to navigate between pre-set light color temperatures (2700K-4500K-6500K) Installation with plug



5 year limite warranty

HALO BATHROOM MIRROR

	MODEL	SIZE	DEFOGGER	PRICE
ROUND	MHAR2424*	ø 24"	Single centered	\$605
AL	MHA2436	24" W x 36" H	Single centered	\$760
VERTICA	MHA3036	30" Wx 36" H	Single centered	\$977
VE	MHA3636	36" W x 36" H	Single centered	\$1,041
HORI- ZONTAL	MHA4836	48" W x 36" H	Double centered	\$1,217

For dimmer instructions, see page 26*
*Dimmer not compatible with MHAR2424
For technical drawings, see page 29

TECHNICAL SPECS

MODEL	LUMENS	KELVIN	WATTS	INPUT
MHAR2424	1353 lm	CCT 3500 K	20W	120V AC, 50/60Hz
MHA2436	1725 lm	CCT 3500 K	45W	120V AC, 50/60Hz
MHA3036	1905 lm	CCT 3500 K	50W	120V AC, 50/60Hz
MHA3636	2100 lm	CCT 3500 K	50W	120V AC, 50/60Hz
MHA4836	2460 lm	CCT 3500 K	79W	120V AC, 50/60Hz









US | 05-2024



HALO

Energy-efficient LED warm white lights

Defogger pad included

5mm copper-free mirror

Aluminum frame for easy installation

Safety film backing

ON-OFF switch compatible with an optional wall dimmer (not included)

Hardwired installation

Available in multiple sizes



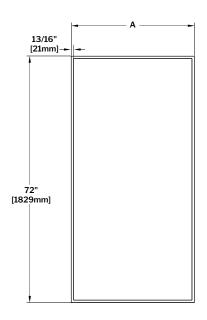
PANDORA MIRROR

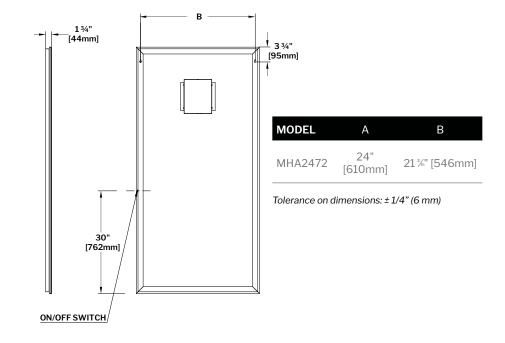
MODEL	SIZE	DEFOGGER	PRICE
MHA2472	24" W x 72" H	N/A	\$1,239

For dimmer instructions, see page 26

TECHNICAL SPECS

MODEL	LUMENS	KELVIN	WATTS	INPUT
MHA2472	2835 lm	CCT 3500 K	31W	120V AC, 50/60Hz













PANDORA

Energy-efficient LED warm white lights 5mm copper-free mirror Aluminum frame for easy installation Safety film backing ON-OFF switch compatible with an optional wall dimmer (not included) Hardwired installation



5 vear limite warranty

SOLIS BATHROOM MIRROR

MODEL	SIZE	DEFOGGER	PRICE
MSOR2424-33	ø 24"	Single centered	\$687
MSOR3030-33	ø 30"	Single centered	\$820
MSOR3636-33	ø 36"	Single centered	\$985

For technical drawings, see page 30

TECHNICAL SPECS

MODEL	LUMENS RANGE	KELVIN	WATTS	INPUT
MSOR2424-33	0-1342 lm	CCT 3500 K	27W	110V AC, 50/60Hz
MSOR3030-33	0-1660 lm	CCT 3500 K	34W	110V AC, 50/60Hz
MSOR3636-33	0-2031 lm	CCT 3500 K	42W	110V AC, 50/60Hz

Compatible with wall switch



SOLIS

Energy-efficient LED warm white lights, suitable for makeup application and shaving

Defogger pad included

5mm copper-free and distortion-free mirror

Matte Black* metal frame

ON-OFF touch switch with a built-in dimmer

Safety film backing

Installation with plug

Available in multiple sizes

*Matte Black will vary by mirror series











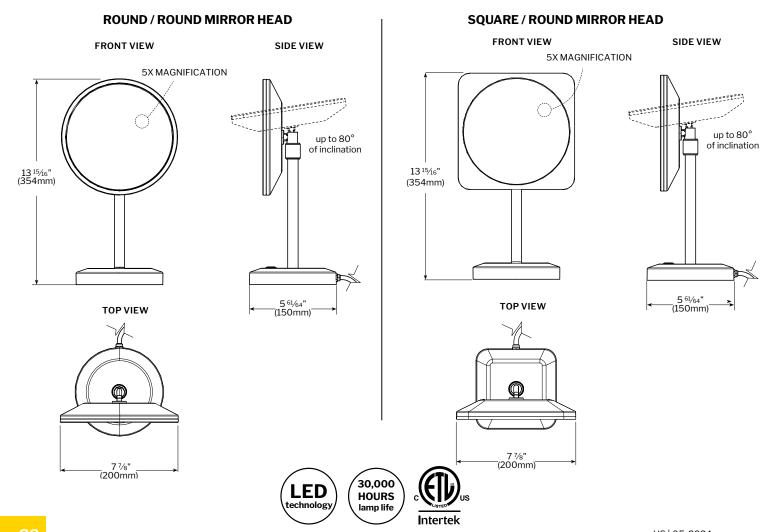
VIZO FREESTANDING LED COSMETIC MIRROR



MODEL	MIRROR HEAD DIMENSION	SHAPE	FINISH	PRICE
MVZ8-FS-RR-11	ø 8" (200mm)	Round / Round	Chrome	\$623
MVZ8-FS-RR-33	ø 8" (200mm)	Round / Round	Matte Black	\$623
MVZ8-FS-SR-11	8" (200mm) W x 8" (200mm) H	Square / Round	Chrome	\$687
MVZ8-FS-SR-33	8" (200mm) W x 8" (200mm) H	Square / Round	Matte Black	\$687

TECHNICAL SPECS

MODEL	LUMENS	KELVIN	WATTS	INPUT
MVZ8-FS-RR-11	100 lm	CCT 3000-6500 K	6W	120V AC, 60Hz
MVZ8-FS-RR-33	100 lm	CCT 3000-6500 K	6W	120V AC, 60Hz
MVZ8-FS-SR-11	85 lm	CCT 3000-6500 K	6W	120V AC, 60Hz
MVZ8-FS-SR-33	85 lm	CCT 3000-6500 K	6W	120V AC, 60Hz





VIZO FREESTANDING LED COSMETIC MIRROR COMING SOON



Adjustable pivot allows the mirror to be turned 80° upwards

Touch switch for setting the LED color range from warm (3000K) to daylight (6500K)

Optical quality, 5X magnifying glass mirror for makeup application and grooming 8" diameter mirror for round / round model (mirror + LED diffuser), and 8" x 8" mirror for square / round model (mirror + LED diffuser)

Easy to clean & maintain

Solid metal construction with a chrome or matte black finish

Includes a grounded plug



VIZO WALL MOUNT LED COSMETIC MIRROR

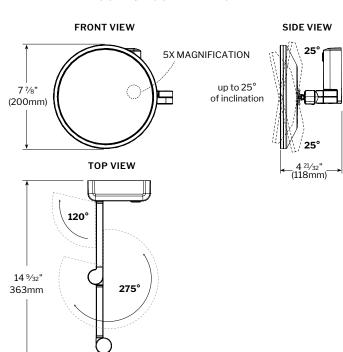


MODEL	MIRROR HEAD DIMENSION	SHAPE	FINISH	PRICE
MVZ8-WM-RR-11	ø 8" (200mm)	Round / Round	Chrome	\$613
MVZ8-WM-RR-33	ø 8" (200mm)	Round / Round	Matte Black	\$613
MVZ8-WM-SR-11	8" (200mm) W x 8" (200mm) H	Square / Round	Chrome	\$676
MVZ8-WM-SR-33	8" (200mm) W x 8" (200mm) H	Square / Round	Matte Black	\$676

TECHNICAL SPECS

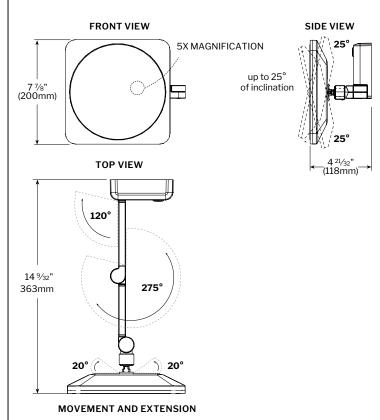
MODEL	LUMENS	KELVIN	WATTS	INPUT
MVZ8-WM-RR-11	100 lm	CCT 3000-6500 K	6W	120V AC, 60Hz
MVZ8-WM-RR-33	100 lm	CCT 3000-6500 K	6W	120V AC, 60Hz
MVZ8-WM-SR-11	85 lm	CCT 3000-6500 K	6W	120V AC, 60Hz
MVZ8-WM-SR-33	85 lm	CCT 3000-6500 K	6W	120V AC, 60Hz

ROUND / ROUND MIRROR HEAD



MOVEMENT AND EXTENSION

SQUARE / ROUND MIRROR HEAD











VIZO WALL MOUNT LED COSMETIC MIRROR



Features an extensible arm and a mirror mounted on an adjustable pivot Touch switch for setting the LED color temperature range from warm (3000K) to daylight (6500K)

Optical quality, 5X magnifying glass mirror for makeup application and grooming 8" diameter mirror for round / round model (mirror + LED diffuser), and 8" x 8" mirror for square / round model (mirror + LED diffuser)

Easy to clean & maintain

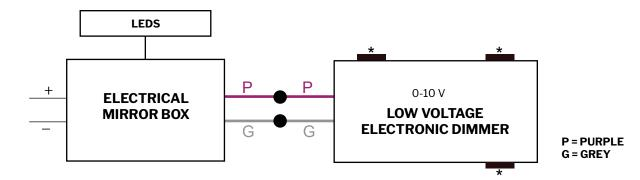
Solid metal construction with a chrome or matte black finish

Hardwired connection

Includes a universal mounting plate designed to fit standard junction boxes



MIRROR TO WALL DIMMER



*FOLLOW MANUFACTURER INSTRUCTIONS FOR DIMMER INSTALLATION

DIMMER SPECIFICATIONS:

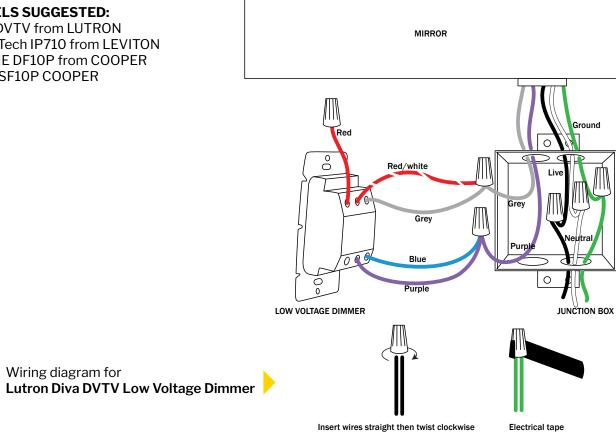
0-10V low voltage electric dimmer for LED lights.

NOTE:

These electric components can be purchased at specialized electrical retailers. All wire extensions must be of low voltage type.

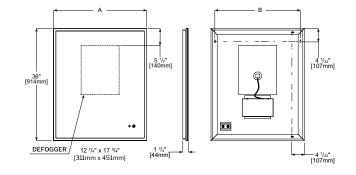
MODELS SUGGESTED:

DIVA DVTV from LUTRON IllumaTech IP710 from LEVITON DEVINE DF10P from COOPER SKYE SF10P COOPER

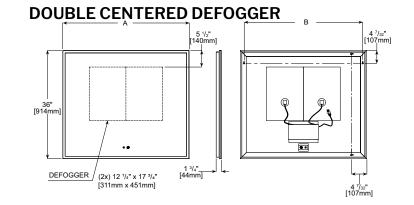


HALO PLUS TECHNICAL DRAWINGS

SINGLE CENTERED DEFOGGER



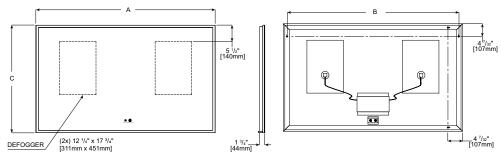
MODEL	Α	В
MHAP1836	18" [457mm]	15 ½" [392mm]
MHAP2136	21" [533mm]	18 ½" [470mm]
MHAP2436	24" [610mm]	21½" [546mm]
MHAP3036	30" [762mm]	27½" [699mm]
MHAP3636	36" [914mm]	33½" [851mm]
Tolerance on di	mensions: ± 1/4" ((6 mm)



MODEL	Α	В
MHAP4236	42" [1067mm]	39½" [1003mm]
MHAP4836	48" [1219mm]	45½" [1156mm]

Tolerance on dimensions: ± 1/4" (6 mm)

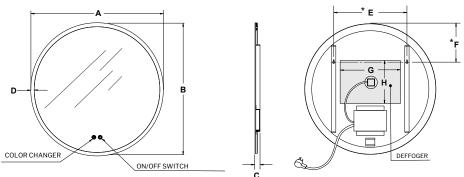
DOUBLE SPLIT DEFOGGER



MODEL	Α	В	С
MHAP5436	54"	51½"	36"
	[1372mm]	[1308mm]	[914mm]
MHAP6036	60"	57½"	36"
	[1524mm]	[1461mm]	[914mm]
MHAP7224	72"	69 ½"	24"
	[1829mm]	[1765mm]	[610mm]
MHAP7236	72"	69 ½"	36"
	[1829mm]	[1765mm]	[914mm]

Tolerance on dimensions: ± 1/4" (6 mm)

HALO PLUS ROUND



Tolerance on dimensions: ± 1/4" (6 mm)

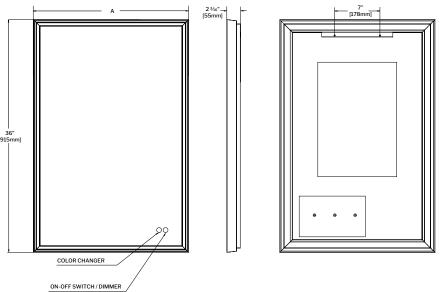
MODEL	Α	В	С	D	Ε	F	G	Н
MHAPR2424	23 5/8" [600mm]	23 5/8" [600mm]	13/16" [30mm]	9/16" [15mm]	12 ¾" [311mm]	7 1/16" [190mm]	9 1/8" [250mm]	7 1/8" [200mm]
MHAPR3030	30" [762mm]	30" [762mm]	13/16" [30mm]	9/16" [15mm]	22 ³ / ₄ " [425mm]	15 ¹¹ / ₃₂ " [226mm]	13 ¾" [350mm]	13 13/16" [250mm]

www.fleurco.com www.fleurco.com US | 05-2024

ARTUS TECHNICAL DRAWINGS



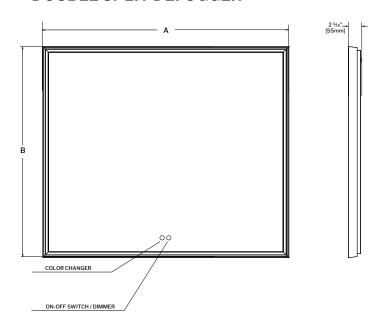


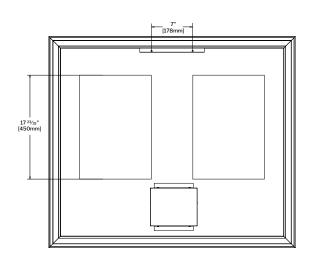


MODEL	Α
MFA2136	21" [533mm]
MFA2436	24" [610mm]
MFA3036	30" [762mm]
MFA3636	36" [914mm]

Tolerance on dimensions: ± 1/4" (6 mm)

DOUBLE SPLIT DEFOGGER



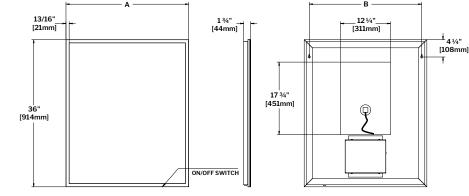


MODEL	Α	В
MFA4236	42" [1067mm]	36" [914mm]
MFA4836	48" [1219mm]	36" [914mm]
MFA5436	54" [1372mm]	36" [914mm]
MFA6036	60" [1524mm]	36" [914mm]
MFA7236	72" [1829mm]	36" [914mm]
MFA7224	72" [1829mm]	24" [610mm]

Tolerance on dimensions: ± 1/4" (6 mm)

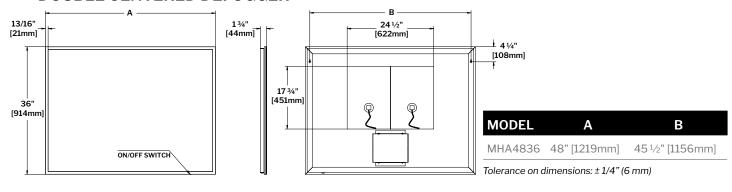
HALO TECHNICAL DRAWINGS

SINGLE CENTERED DEFOGGER

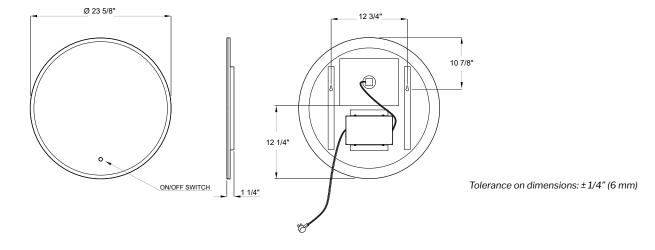


MODEL	Α	В		
MHA2436	24" [610mm]	21½" [546mm]		
MHA3036	30" [762mm]	27½" [699mm]		
MHA3636	36" [914mm]	33½" [851mm]		
Tolerance on dimensions: + 1/4" (6 mm)				

DOUBLE CENTERED DEFOGGER



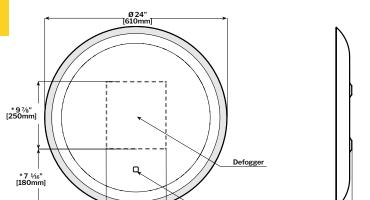
HALO ROUND

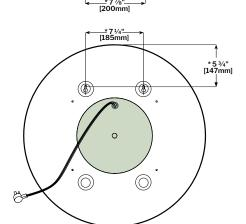




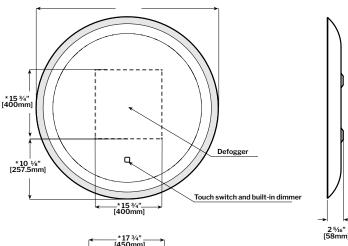
SOLIS TECHNICAL DRAWING

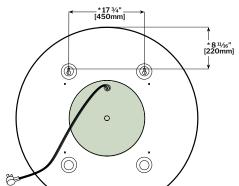
MSOR2424-33 SINGLE CENTERED DEFOGGER





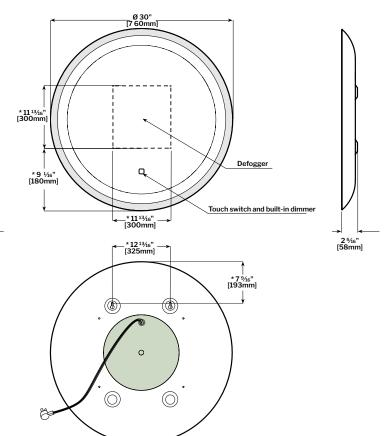
MSOR3636-33 SINGLE CENTERED DEFOGGER



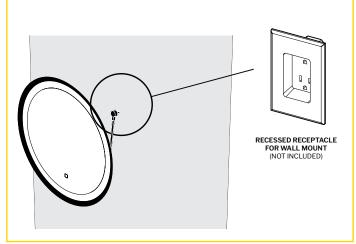


SINGLE CENTERED DEFOGGER

MSOR3030-33

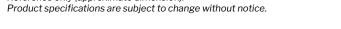


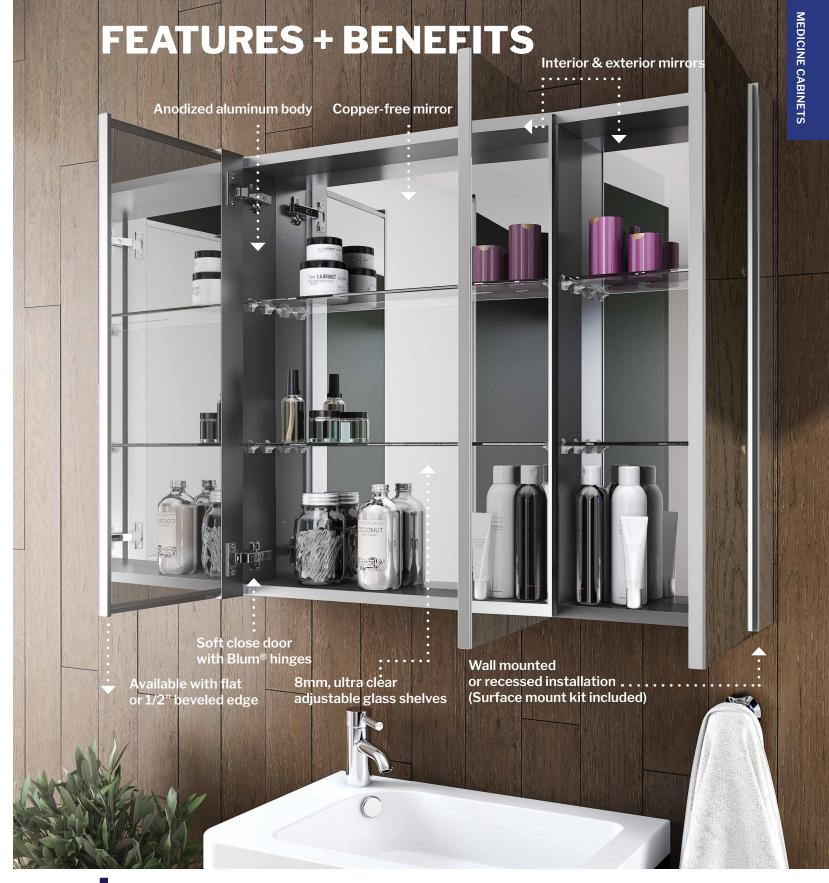
The mirror is fitted with a plug. A recessed receptacle is required for a proper wall mount installation.



Recommended zone for the recessed outlet.

Reference only (approximate dimension). Product specifications are subject to change without notice.







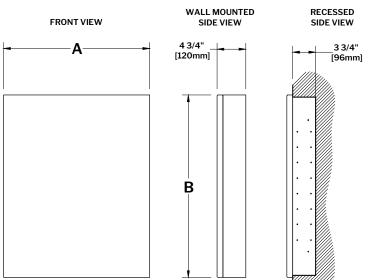
When you need extra storage space, Fleurco's medicine cabinets are the perfect solution. Single, double and triple door options accommodate sinks of all sizes with beveled or flat edges and adjustable glass shelves.



SINGLE VIEW SINGLE PANEL MEDICINE CABINET

MODEL	DIMENSION	ROUGH OPENING SIZE FOR RECESSED	EDGES	*ADDITIONAL SHELVES PAGE 38	PRICE
MCS1519A-11	15" W x 19" H	14 3/8" W x 18 3/8" H x 3 3/4" D	Flat	MC-SHELF-15	\$475
MCS1519B-11	15" W x 19" H	14 3/8" W x 18 3/8" H x 3 3/4" D	1/2" Bevel	MC-SHELF-15	\$544
MCS1530A-11	15" W x 30" H	14 3/8" W x 29 3/8" H x 3 3/4" D	Flat	MC-SHELF-15	\$572
MCS1530B-11	15" W x 30" H	14 3/8" W x 29 3/8" H x 3 3/4" D	1/2" Bevel	MC-SHELF-15	\$655
MCS1536A-11	15" W x 36" H	14 3/8" W x 35 3/8" H x 3 3/4" D	Flat	MC-SHELF-15	\$646
MCS1536B-11	15" W x 36" H	14 3/8" W x 35 3/8" H x 3 3/4" D	1/2" Bevel	MC-SHELF-15	\$741
MCS2430A-11	24" W x 30" H	23 3/8" W x 29 3/8" H x 3 3/4" D	Flat	MC-SHELF-24/36L	\$716
MCS2430B-11	24" W x 30" H	23 3/8" W x 29 3/8" H x 3 3/4" D	1/2" Bevel	MC-SHELF-24/36L	\$818
MCS2436A-11	24" W x 36" H	23 3/8" W x 35 3/8" H x 3 3/4" D	Flat	MC-SHELF-24/36L	\$853
MCS2436B-11	24" W x 36" H	23 3/8" W x 35 3/8" H x 3 3/4" D	1/2" Bevel	MC-SHELF-24/36L	\$982


^{*}Additional Glass Shelves available, see page 38. NOTE: Surface mount kit included for wall mounted installation.



MODEL	А	В
MCS1519A or B-11	15" [380mm]	19" [480mm]
MCS1530A or B-11	15" [380mm]	30" [760mm]
MCS1536A or B-11	15" [380mm]	36" [915mm]
MCS2430A or B-11	24" [610mm]	30" [760mm]
MCS2436A or B-11	24" [610mm]	36" [915mm]



US | 05-2024



BI-VIEW DOUBLE PANEL MEDICINE CABINET

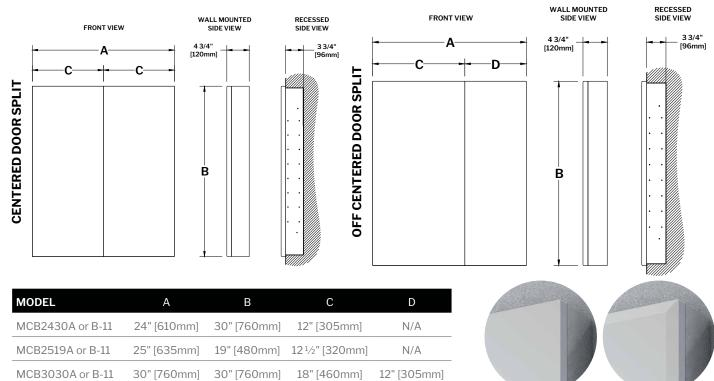
MODEL	DIMENSION	ROUGH OPENING SIZE FOR RECESSED	EDGES	DOOR SPLIT	*ADDITIONAL SHELVES PAGE 38	PRICE
MCB2430A-11	24" W x 30" H	23 3/8" W x 29 3/8" H x 3 3/4" D	Flat	Center	MC-SHELF-24/36L	\$789
MCB2430B-11	24" W x 30" H	23 3/8" W x 29 3/8" H x 3 3/4" D	1/2" Bevel	Center	MC-SHELF-24/36L	\$871
MCB2519A-11	25" W x 19" H	24 3/8" W x 18 3/8" H x 3 3/4" D	Flat	Center	MC-SHELF-25	\$674
MCB2519B-11	25" W x 19" H	24 3/8" W x 18 3/8" H x 3 3/4" D	1/2" Bevel	Center	MC-SHELF-25	\$775
MCB3030A-11	30" W x 30" H	29 3/8" W x 29 3/8" H x 3 3/4" D	Flat	Off center	MC-SHELF-30	\$891
MCB3030B-11	30" W x 30" H	293/8" W x 29 3/8" H x 3 3/4" D	1/2" Bevel	Off center	MC-SHELF-30	\$1,022
MCB3036A-11	30" W x 36" H	29 3/8" W x 35 3/8" H x 3 3/4" D	Flat	Off center	MC-SHELF-30	\$1,068
MCB3036B-11	30" W x 36" H	29 3/8" W x 35 3/8" H x 3 3/4" D	1/2" Bevel	Off center	MC-SHELF-30	\$1,222
MCB3121A-11	31" W x 21" H	30 ³ / ₈ " W x 20 ³ / ₈ " H x 3 ³ / ₄ " D	Flat	Off center	MC-SHELF-31	\$799
MCB3121B-11	31" W x 21" H	30 ³ / ₈ " W x 20 ³ / ₈ " H x 3 ³ / ₄ " D	1/2" Bevel	Off center	MC-SHELF-31	\$916

*Additional Glass Shelves available, see page 38.

MCB3036A or B-11 30" [760mm] 36" [915mm]

MCB3121A or B-11

NOTE: Surface mount kit included for wall mounted installation.




18" [460mm]

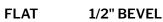
19" [480mm]

12" [305mm]

12" [305mm]









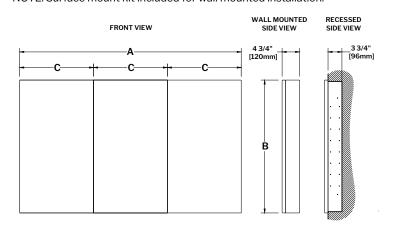
31" [790mm] 21" [535mm]

5 year limite warrant

TRI-VIEW TRIPLE PANEL MEDICINE CABINET

MODEL	DIMENSION	ROUGH OPENING SIZE FOR RECESSED	EDGES	*ADDITIONAL SHELVES PAGE 38	PRICE
MCT3630A-11	36" W x 30" H	35 3/8" W X 29 3/8" H X 3 3/4" D	Flat	MC-SHELF-36S, MC-SHELF-24/36L	\$1,147
MCT3630B-11	36" W x 30" H	35 3/8" W X 29 3/8" H X 3 3/4" D	1/2" Bevel	MC-SHELF-36S, MC-SHELF-24/36L	\$1,314
MCT3636A-11	36" W x 36" H	35 3/8" W X 35 3/8" H X 3 3/4" D	Flat	MC-SHELF-36S, MC-SHELF-24/36L	\$1,203
MCT3636B-11	36" W x 36" H	35 3/8" W X 35 3/8" H X 3 3/4" D	1/2" Bevel	MC-SHELF-36S, MC-SHELF-24/36L	\$1,379
MCT4830A-11	48" W x 30" H	47 3/8" W X 29 3/8" H X 3 3/4" D	Flat	MC-SHELF-48S, MC-SHELF-48L	\$1,243
MCT4830B-11	48" W x 30" H	47 3/8" W X 29 3/8" H X 3 3/4" D	1/2" Bevel	MC-SHELF-48S, MC-SHELF-48L	\$1,426
MCT4836A-11	48" W x 36" H	47 3/8" W X 35 3/8" H X 3 3/4" D	Flat	MC-SHELF-48S, MC-SHELF-48L	\$1,385
MCT4836B-11	48" W x 36" H	47 3/8" W X 35 3/8" H X 3 3/4" D	1/2" Bevel	MC-SHELF-48S, MC-SHELF-48L	\$1,587
MCT6030A-11	60" W x 30" H	59 3/8" W X 29 3/8" H X 3 3/4" D	Flat	MC-SHELF-60S, MC-SHELF-60L	\$1,406
MCT6030B-11	60" W x 30" H	59 3/8" W X 29 3/8" H X 3 3/4" D	1/2" Bevel	MC-SHELF-60S, MC-SHELF-60L	\$1,612
MCT6036A-11	60" W x 36" H	59 3/8" W X 35 3/8" H X 3 3/4" D	Flat	MC-SHELF-60S, MC-SHELF-60L	\$1,677
MCT6036B-11	60" W x 36" H	59 3/8" W X 35 3/8" H X 3 3/4" D	1/2" Bevel	MC-SHELF-60S, MC-SHELF-60L	\$1,924

*Additional Glass Shelves available, see page 38. NOTE: Surface mount kit included for wall mounted installation.



MODEL	Α	В	С
MCT3630A or B-11	36" [915mm]	30" [760mm]	12" [305mm]
MCT3636A or B-11	36" [915mm]	36" [915mm]	12" [305mm]
MCT4830A or B-11	48" [1220mm]	30" [760mm]	16" [405mm]
MCT4836A or B-11	48" [1220mm]	36" [915mm]	16" [405mm]
MCT6030A or B-11	60" [1525mm]	30" [760mm]	20" [510mm]
MCT6036A or B-11	60" [1525mm]	36" [915mm]	20" [510mm]



TRI-VIEW **FLEURCO**™ www.fleurco.com **MODEL MCT4830A-11**

ADDITIONAL GLASS SHELVES

ADDITIONAL SHELVES FOR SINGLE VIEW & BI-VIEW UNITS

Single view and bi-view units use one long shelf.

MODEL	DIMENSIONS L x D	PRICE
MC-SHELF-15	13 ³ / ₈ " x 3 ¹ / ₂ " 339mm x 90mm	\$27
MC-SHELF-24/36L	22 ³ / ₈ " x 3 ¹ / ₂ " 568mm x 90mm	\$38
MC-SHELF-25	23 ³ / ₈ " x 3 ¹ / ₂ " 594mm x 90mm	\$38
MC-SHELF-30	28 ³ / ₈ " x 3 ¹ / ₂ " 720mm x 90mm	\$48
MC-SHELF-31	29 ³ / ₈ " x 3 ¹ / ₂ " 745mm x 90mm	\$48

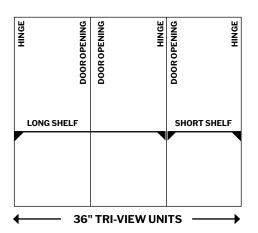
ADDITIONAL SHELVES FOR TRI-VIEW UNITS

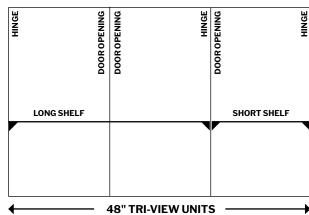
Tri-view units use long & short shelves. See below for arrangements.

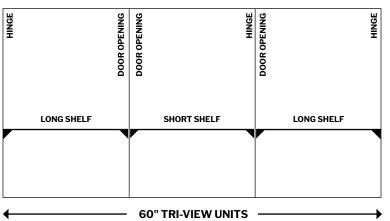
MODEL	DIMENSIONS L x D	PRICE
MC-SHELF-36S	11 ³ / ₁₆ " x 3 ¹ / ₂ " 284mm x 90mm	\$25
MC-SHELF-24/36L	22 3/8" x 3 1/2" 568mm x 90mm	\$38
MC-SHELF-48S	15 ³ / ₁₆ " x 3 ¹ / ₂ " 385mm x 90mm	\$28
MC-SHELF-48L	30 ½" x 3 ½" 769mm x 90mm	\$49
MC-SHELF-60S	18 ½" x 3 ½" 464mm x 90mm	\$32
MC-SHELF-60L	19 ³ /16" x 3 ¹ /2" 487mm x 90mm	\$32

Code example:

36S = short shelf for 36" wide unit. 36L = long shelf for 36" wide unit.









MEDICINE CABINETS

When you need extra storage space, Fleurco's LED medicine cabinets are the perfect solution. Energy-efficient LED bright white light is suitable for makeup application & shaving.

Tolerance on dimensions: $\pm 1/8"$ (3mm) US | 05-2024


FEATURES + BENEFITS

8mm, ultra clear

adjustable glass shelves



Interior & exterior mirro



Sandblasted aluminum body Energy-efficient LED bright white light Wall mounted or recessed installation (surface mount kit included)

USB / USB-C ports included

(excluding Halo Tall View)



2 tamper resistant

and GFCI outlets

FLEURCO www.fleurco.com

Metal ON/OFF touch

switch with dimmer

3800K BRIGHT WHITE LIGHT

Kelvin (K) is a unit of measurement used to describe the hue of a specific light source. This is not necessarily related to the heat output of the light source but rather the color of the light output. Kelvin values below 3500K will have a warmer, yellowish hue. Values between 3500K and 4500K will be in the white hue range. All values higher than 4500K will tend to have a more bluish hue. The prominence of the hues will increase as the values move away from the white hue's range. Daylight typically falls into the 5000-6000K range.

Lumens (Im) is the measure of the total quantity of visible light emitted by a source.

40 US | 05-2024

HALO SINGLE VIEW SINGLE PANEL MEDICINE CABINET

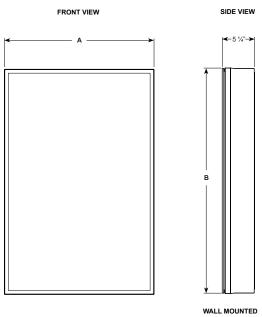
5 ear limited warranty

MODEL	CABINET SIZE	ROUGH OPENING SIZE FOR RECESSED	FINISH	PRICE
MCHS1930-14	19" W x 30" H	18 ³ / ₄ " W x 29 ¹ / ₂ " H x 4" D	Sandblasted Aluminum	\$1,458
MCHS1936-14	19" W x 36" H	18 ³ / ₄ " W x 35 ¹ / ₂ " H x 4" D	Sandblasted Aluminum	\$1,664
MCHS2430-14	24" W x 30" H	24 ½" W x 29 ½" H x 4" D	Sandblasted Aluminum	\$1,603
MCHS2436-14	24" W x 36" H	24 ½" W x 35 ½" H x 4" D	Sandblasted Aluminum	\$1,856

Additional glass shelves available, see page 50.

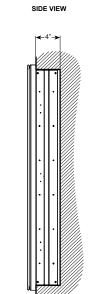
TECHNICAL SPECS

MODEL	LUMENS RANGE	KELVIN	WATTS	INPUT
MCHS1930-14	0-1340 lm	CCT 3800 K	21.5W	120V AC, 50/60Hz
MCHS1936-14	0-1510 lm	CCT 3800 K	23W	120V AC, 50/60Hz
MCHS2430-14	0-1510 lm	CCT 3800 K	23W	120V AC, 50/60Hz
MCHS2436-14	0-1690 lm	CCT 3800 K	25W	120V AC, 50/60Hz



MODEL	Α	В
MCHS1930-14	19" [483mm]	30 3/8" [772mm]
MCHS1936-14	19" [483mm]	36 3/8" [924mm]
MCHS2430-14	24 3/8" [619mm]	30 3/8" [772mm]
MCHS2436-14	24 3/8" [619mm]	36 3/8" [924mm]

Tolerance on dimensions: ± 1/8" (3mm)



NEW & UPGRADED ELECTRICAL COMPONENTS



USB / USB-C ports included



Metal ON/OFF touch switch with dimmer




2 tamper resistant & GFCI outlets



Intertek US | 05-2024

30,000 HOURS



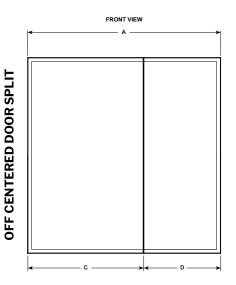
HALO BI-VIEW DOUBLE PANEL MEDICINE CABINET

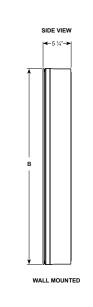
MODEL	CABINET SIZE	ROUGH OPENING SIZE FOR RECESSED	DOOR SPLIT	FINISH	PRICE
MCHB3030-14	30" W x 30" H	30 ½" W x 29 ½" H x 4" D	Off center	Sandblasted Aluminum	\$1,988
MCHB3036-14	30" W x 36" H	30 ½" W x 35 ½" H x 4" D	Off center	Sandblasted Aluminum	\$2,359


Additional glass shelves available, see page 50.


TECHNICAL SPECS


MODEL	LUMENS RANGE	KELVIN	WATTS	INPUT
MCHB3030-14	0-1690 lm	CCT 3800 K	25W	120V AC, 50/60Hz
MCHB3036-14	0-1840 lm	CCT 3800 K	27W	120V AC, 50/60Hz











MODEL	А	В	С	D
MCHB3030-14	30 ³ / ₈ "	30 ³ /8"	18 ½"	12 ½"
	[772mm]	[772mm]	[464mm]	[308mm]
MCHB3036-14	30 ³ / ₈ "	36 ³ /8"	18 ½"	12 ½"
	[772mm]	[924mm]	[464mm]	[308mm]

Tolerance on dimensions: ± 1/8" (3mm)











HALO TRI-VIEW TRIPLE PANEL MEDICINE CABINET

HALO TRI-VIEW



MODEL	CABINET SIZE	ROUGH OPENING SIZE FOR RECESSED	FINISH	PRICE
MCHT3030-14	30" W x 30" H	30 ½" W x 29 ½" H x 4" D	Sandblasted Aluminum	\$2,321
MCHT3036-14	30" W x 36" H	30 1/8" W x 35 1/2" H x 4" D	Sandblasted Aluminum	\$2,387
MCHT3630-14	36" W x 30" H	36 ½" W x 29 ½" H x 4" D	Sandblasted Aluminum	\$2,387
MCHT3636-14	36" W x 36" H	36 ½" W x 35 ½" H x 4" D	Sandblasted Aluminum	\$2,912
MCHT4830-14	48" W x 30" H	48 ½" W x 29 ½" H x 4" D	Sandblasted Aluminum	\$2,651
MCHT4836-14	48" W x 36" H	48 ½" W x 35 ½" H x 4" D	Sandblasted Aluminum	\$3,204
MCHT6030-14	60" W x 30" H	59 ³ / ₄ " W x 29 ¹ / ₂ " H x 4" D	Sandblasted Aluminum	\$3,050
MCHT6036-14	60" W x 36" H	59 ³ / ₄ " W x 35 ¹ / ₂ " H x 4" D	Sandblasted Aluminum	\$3,637

Additional glass shelves available, see page 50.

TECHNICAL SPECS

MODEL	LUMENS RANGE	KELVIN	WATTS	INPUT
MCHT3030-14	0-1690 lm	CCT 3800 K	25W	120V AC, 50/60Hz
MCHT3036-14	0-1840 lm	CCT 3800 K	27W	120V AC, 50/60Hz
MCHT3630-14	0-1840 lm	CCT 3800 K	27W	120V AC, 50/60Hz
MCHT3636-14	0-2000 lm	CCT 3800 K	29W	120V AC, 50/600Hz
MCHT4830-14	0-2170 lm	CCT 3800 K	31W	120V AC, 50/60Hz
MCHT4836-14	0-2340 lm	CCT 3800 K	33W	120V AC, 50/60Hz
MCHT6030-14	0-2500 lm	CCT 3800 K	35W	120V AC, 50/60Hz
MCHT6036-14	0-2650 lm	CCT 3800 K	38W	120V AC, 50/60Hz

NEW & UPGRADED ELECTRICAL COMPONENTS



USB / USB-C ports included



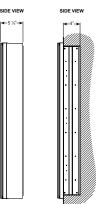
Metal ON/OFF touch switch with dimmer



2 tamper resistant & GFCI outlets

MODEL	А	В	С
MCHT3030-14	30 ³ /8" [772mm]	30 3/8" [772mm]	10 ½" [257mm]
MCHT3036-14	30 ³ /8" [772mm]	36 3/8" [924mm]	10 ½" [257mm]
MCHT3630-14	36 3/8" [924mm]	30 3/8" [772mm]	12 ½" [308mm]
MCHT3636-14	36 3/88" [924mm]	36 3/8" [924mm]	12 ½" [308mm]
MCHT4830-14	48 3/8" [1229mm]	30 3/8" [772mm]	16 ½" [410mm]
MCHT4836-14	48 3/8" [1229mm]	36 3/8" [924mm]	16 ½" [410mm]
MCHT6030-14	60" [1524mm]	30 3/8" [772mm]	20" [508mm]
MCHT6036-14	60" [1524mm]	36 3/8" [924mm]	20" [508mm]





Tolerance on dimensions: ± 1/8" (3mm)









—> ← C —>	WALL MOUNTED	RECI
00 RS life	US 05-2	2024

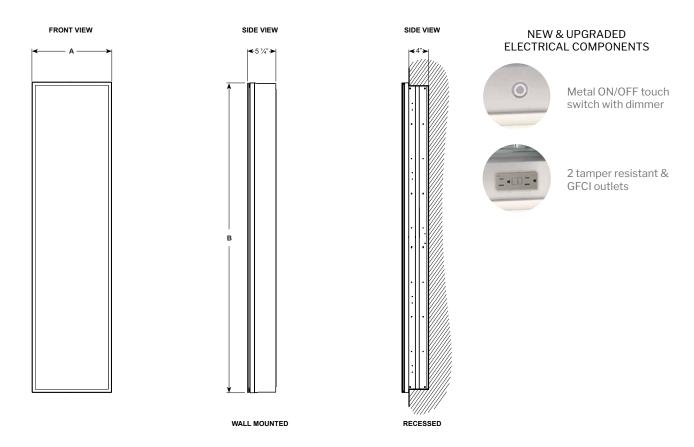
HALO TALL VIEW SINGLE PANEL MEDICINE CABINET

MODEL	CABINET SIZE	ROUGH OPENING SIZE FOR RECESSED	FINISH	PRICE
MCHS1560-14	15" W x 60" H	14 ¾" W x 59 ½" H x 4" D	Sandblasted Aluminum	\$2,120

Additional glass shelves available, see page 50.

TECHNICAL SPECS

MODEL	LUMENS RANGE	KELVIN	WATTS	INPUT
MCHS1560-14	0-2050 lm	CCT 3800 K	30W	120V AC, 50/60Hz



MODEL	А	В
MCHS1560-14	15" [381mm]	60" [1524mm]

Tolerance on dimensions: ± 1/8" (3mm)









US | 05-2024



ADDITIONAL GLASS SHELVES

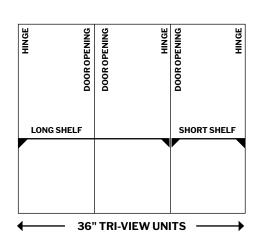
ADDITIONAL SHELVES FOR SINGLE VIEW & BI-VIEW UNITS

Single view and bi-view units use one long shelf.

MODEL	DIMENSIONS L x D	PRICE
MCH-SHELF-15	13 3/8" x 3 1/2" 341mm x 87mm	\$22
MCH-SHELF-19	17 3/8" x 3 1/2" 442mm x 87mm	\$25
MCH-SHELF-24	22 1/8" x 3 1/2" 578mm x 87mm	\$36
MCH-SHELF-30	28 ½" x 3 ½" 731mm x 87mm	\$46

Code example:

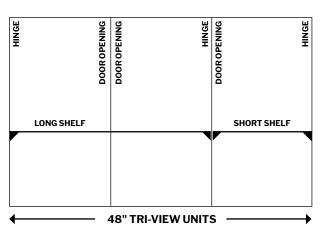
36S = short shelf for 36" wide unit. 36L = long shelf for 36" wide unit.

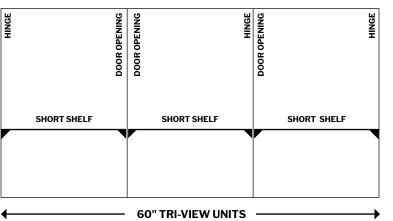


ADDITIONAL SHELVES FOR TRI-VIEW UNITS

Tri-view units use long & short shelves. See below for arrangements.

MODEL	DIMENSIONS L x D	PRICE
MCH-SHELF-30S	9" x 3 ½" 228mm x 87mm	\$17
MCH-SHELF-30L	19" x 3 ½" 480mm x 87mm	\$25
MCH-SHELF-36S	11" x 3 ½" 279mm x 87mm	\$18
MCH-SHELF-36L	23" x 3 ½" 579mm x 87mm	\$36
MCH-SHELF-48S	15" x 3½" 381mm x 87mm	\$22
MCH-SHELF-48L	31" x 3 ½" 787mm x 87mm	\$48
MCH-SHELF-60	19" x 3 ½" 479mm x 87mm	\$25









This modern, solid surface line celebrates the art of options with choices such as countertop style, backsplash, apron, and frame styles. These options will allow you to truly build your own vanity to your exact needs. 3 sizes available and integrated shelf. Towel bar also included on STAK Trio model.

Tolerance on dimensions: $\pm 1/8$ " (3mm) US | 05-2024





LUNA TOWER DISPLAY



STEP 1: ORDER DISPLAY

White: DSP-LUNA-STAK

STEP 2: ORDER VANITIES

Choose up to 4 vanities. Refer to pages 54-59.

WALL	VANITY SIZE
А	39"
В	24"
С	32"
D	24"

OPTIONAL: Refer to page 60 for decorative drains & pipes.

STEP 3: ORDER LUNA MIRROR OF CHOICE

Refer to LED Mirrors section, Medicine Cabinets section, or LED Medicine Cabinets section. You must choose a mirror size to match the vanity or wall size.

Contact customer service for more information.



COUNTERTOP WITH APRON

MODEL	SIZE	FINISH	SINK SHAPE	PRICE
LVSTB24-AP-RD-18	23 5/8" W x 18 7/8" D x 6" H	Matte White	Round	\$747
LVSTB24-AP-SQ-18	23 5/8" W x 18 7/8" D x 6" H	Matte White	Square	\$774
LVSTB32-AP-RD-18	31½" W x 18 %" D x 6" H	Matte White	Round	\$914
LVSTB32-AP-SQ-18	31½" W x 18 %" D x 6" H	Matte White	Square	\$947
LVSTB39-AP-RD-18	39 3/8" W x 18 7/8" D x 6" H	Matte White	Round	\$1,023
LVSTB39-AP-SQ-18	39 3/8" W x 18 7/8" D x 6" H	Matte White	Square	\$1,056

Countertop with apron & round sink

Countertop with apron & Square sink



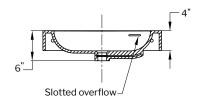
Suggested installation height between 30" - 36" range.

Mounting hardware kit included.

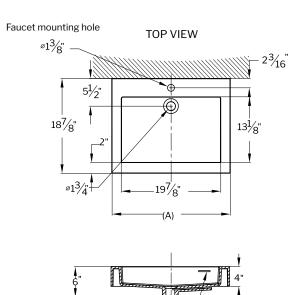
For optional drains & pipes, see page 60.

COUNTERTOP WITH APRON — ROUND SINK

Faucet mounting hole TOP VIEW ø13/8" $10\frac{3}{8}$



COUNTERTOP WITH APRON — SQUARE SINK



Slotted overflow -

MODEL	А
LVSTB24	23 ⁵ /8" (600mm)
LVSTB32	31½" (800mm)
LVSTB39	39 3/8" (1000mm)







WALL-MOUNTED FRAME & COUNTERTOP (WITH SOLID SURFACE SHELF)

COUNTERTOP WITH APRON

MODEL	SIZE	FINISH	SINK SHAPE	PRICE
LVSTB24-AP-RD-18	23 5/8" W x 18 7/8" D x 6" H	Matte White	Round	\$747
LVSTB24-AP-SQ-18	23 5/8" W x 18 7/8" D x 6" H	Matte White	Square	\$774
LVSTB32-AP-RD-18	31½" W x 18 %" D x 6" H	Matte White	Round	\$914
LVSTB32-AP-SQ-18	31½" W x 18 %" D x 6" H	Matte White	Square	\$947
LVSTB39-AP-RD-18	39 3/8" W x 18 7/8" D x 6" H	Matte White	Round	\$1,023
LVSTB39-AP-SQ-18	39 3/8" W x 18 7/8" D x 6" H	Matte White	Square	\$1,056





 ${\tt Countertop\ with\ apron-Square\ sink}$



COUNTERTOP WITHOUT APRON

MODEL	SIZE	FINISH	SINK SHAPE	PRICE
LVSTB24-RD-18	23 5/8" W x 18 7/8" D x 6" H	Matte White	Round	\$630
LVSTB24-SQ-18	23 5/8" W x 18 7/8" D x 6" H	Matte White	Square	\$656
LVSTB32-RD-18	31½" W x 18 %" D x 6" H	Matte White	Round	\$772
LVSTB32-SQ-18	31½" W x 18 %" D x 6" H	Matte White	Square	\$798
LVSTB39-RD-18	39 3/8" W x 18 7/8" D x 6" H	Matte White	Round	\$863
LVSTB39-SQ-18	39 3/8" W x 18 7/8" D x 6" H	Matte White	Square	\$889

 ${\tt Countertop\ without\ apron-round\ sink}$



Countertop without apron — Square sink



You must choose a frame size that matches your chosen countertop size.

MODEL	SIZE	FINISH	PRICE
LVSTF24-WM33-SH18	23 5/8" W x 18 7/8" D x 14 7/8" H	Matte Black frame Matte White shelf	\$762
LVSTF24-WM12-SH18	23 5/8" W x 18 7/8" D x 14 7/8" H	Brushed Gold frame Matte White shelf	\$923
LVSTF32-WM33-SH18	31½" W x 18 1/8" D x 14 1/8" H	Matte Black frame Matte White shelf	\$866
LVSTF32-WM12-SH18	31½" W x 18 1/8" D x 14 1/8" H	Brushed Gold frame Matte White shelf	\$1,043
LVSTF39-WM33-SH18	39 3/8" W x 18 7/8" D x 14 7/8" H	Matte Black frame Matte White shelf	\$968
LVSTF39-WM12-SH18	39 3/8" W x 18 7/8" D x 14 7/8" H	Brushed Gold frame Matte White shelf	\$1,160



US | 05-2024

Suggested installation height between 30" - 36" range.

Mounting hardware kit included.

For optional drains & pipes, see page 60.

For dimension specifications and overall dimensions of assembled product, see page 61.





FREESTANDING FRAME & COUNTERTOP (WITH SOLID SURFACE SHELF)

COUNTERTOP WITH APRON

MODEL	SIZE	FINISH	SINK SHAPE	PRICE
LVSTB24-AP-RD-18	23 5/8" W x 18 7/8" D x 6" H	Matte White	Round	\$747
LVSTB24-AP-SQ-18	23 5/8" W x 18 7/8" D x 6" H	Matte White	Square	\$774
LVSTB32-AP-RD-18	31½" W x 18 %" D x 6" H	Matte White	Round	\$914
LVSTB32-AP-SQ-18	31½" W x 18 %" D x 6" H	Matte White	Square	\$947
LVSTB39-AP-RD-18	39 3/8" W x 18 7/8" D x 6" H	Matte White	Round	\$1,023
LVSTB39-AP-SQ-18	39 3/8" W x 18 7/8" D x 6" H	Matte White	Square	\$1,056

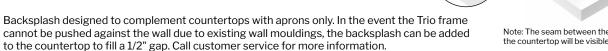
${\tt Countertop\ with\ apron-round\ sink}$

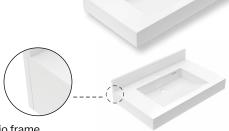


Countertop with apron — Square sink

OPTIONAL BACKSPLASH (TRIO MODEL ONLY)

MODEL	SIZE	FINISH	PRICE
LVSTSPL24-18	23 5/8" W x 3/4" D x 8" H	Matte White	\$155
LVSTSPL32-18	$31\frac{1}{2}$ " W x $\frac{3}{4}$ " D x 8" H	Matte White	\$199
LVSTSPL39-18	39 3/8" W x 3/4" D x 8" H	Matte White	\$244





Note: The seam between the backsplash and the countertop will be visible from the sides.

Countertop without apron — round sink

COUNTERTOP WITHOUT APRON*

MODEL	SIZE	FINISH	SINK SHAPE	PRICE
LVSTB24-RD-18	23 5/8" W x 18 7/8" D x 6" H	Matte White	Round	\$630
LVSTB24-SQ-18	23 5/8" W x 18 7/8" D x 6" H	Matte White	Square	\$656
LVSTB32-RD-18	31½" W x 18 1/8" D x 6" H	Matte White	Round	\$772
LVSTB32-SQ-18	31½" W x 18 1/8" D x 6" H	Matte White	Square	\$798
LVSTB39-RD-18	39 3/8" W x 18 7/8" D x 6" H	Matte White	Round	\$863
LVSTB39-SQ-18	39 3/8" W x 18 7/8" D x 6" H	Matte White	Square	\$889

*Finished height for frame & countertop without apron is 311/2"



Countertop without apron — Square sink

FRAME

You must choose a frame size that matches your chosen countertop size.

MODEL	SIZE	FINISH	PRICE
LVSTF24-FS33-SH18	23 5/8" W x 18 7/8" D x 31" H	Matte Black frame Matte White shelf	\$1,042
LVSTF24-FS12-SH18	23 5/8" W x 18 7/8" D x 31" H	Brushed Gold frame Matte White shelf	\$1,279
LVSTF32-FS33-SH18	31½" W x 18 ½" D x 31" H	Matte Black frame Matte White shelf	\$1,155
LVSTF32-FS12-SH18	31½" W x 18 7/8" D x 31" H	Brushed Gold frame Matte White shelf	\$1,409
LVSTF39-FS33-SH18	39 3/8" W x 18 7/8" D x 31" H	Matte Black frame Matte White shelf	\$1,272
LVSTF39-FS12-SH18	39 3/8" W x 18 7/8" D x 31" H	Brushed Gold frame Matte White shelf	\$1,541





US | 05-2024



NEW! BRUSHED GOLD **FINISH**



MODEL LVSTB39-SQ-18 + LVSTF39-FS33-SH18

OPTIONAL DRAINS & PIPES

SPECIFICATIONS DUD WALL-MOUNT FRAME & COUNTERTOP

DRAINS

MODEL	DESCRIPTION	PRICE
VAN-DRAIN-11	Lavatory Drain with Drain Plug / Cast Brass / 20 Gauge 11/4" x 4" Tailpipe / Chrome	\$209
VAN-DRAIN-25	Lavatory Drain with Drain Plug / Cast Brass / 20 Gauge 1 $^1\!\!/\!_4$ " x 4" Tailpipe / Brushed Nickel	\$229
VAN-DRAIN-33	Lavatory Drain with Drain Plug / Cast Brass / 20 Gauge 1 $^1\!/\!_4$ " x 4" Tailpipe / Matte Black	\$229



Certified for North America. Please check for compliance with regional regulations.

DECORATIVE PIPES

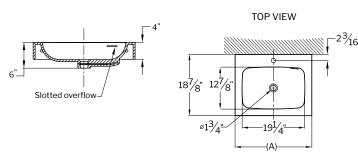
MODEL	DESCRIPTION	PRICE
VAN-PTRAP-11	Lavatory 11/4" Ground Joint P-Trap / 17 Gauge Brass / Chrome	\$106
VAN-PTRAP-25	Lavatory 11/4" Ground Joint P-Trap / 17 Gauge Brass / Brushed Nickel	\$210
VAN-PTRAP-33	Lavatory 11/4" Ground Joint P-Trap / 17 Gauge Brass / Matte Black	\$210
VAN-BOTTRAP-11	Lavatory Bottle Trap 11/4" / 17 Gauge Tubular Brass / Chrome	\$209
VAN-BOTTRAP-25	Lavatory Bottle Trap 11/4" / 17 Gauge Tubular Brass / Brushed Nickel	\$229
VAN-BOTTRAP-33	Lavatory Bottle Trap 11/4" / 17 Gauge Tubular Brass / Matte Black	\$229

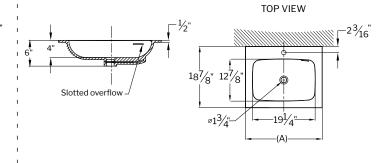




Certified for North America. Please check for compliance with regional regulations.

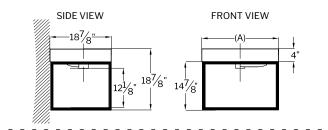
WALL-MOUNT FRAME & COUNTERTOP WITH APRON — ROUND SINK

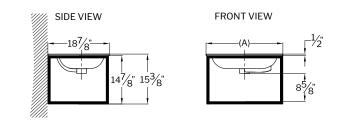




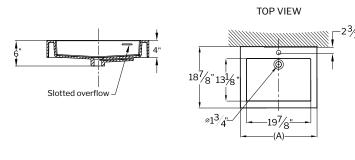
WALL-MOUNT FRAME

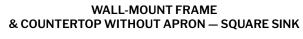
& COUNTERTOP WITHOUT APRON — ROUND SINK

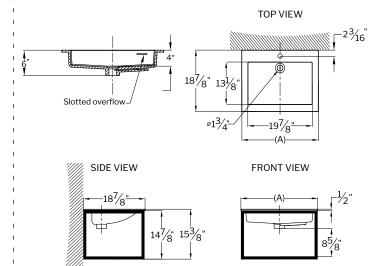




WALL-MOUNT FRAME & COUNTERTOP WITH APRON — SQUARE SINK







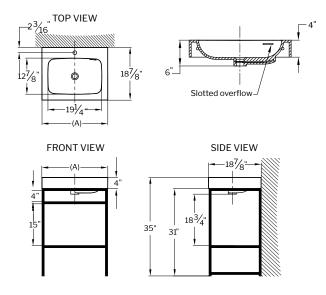
	(74)
SIDE VIEW	FRONT VIEW
187/8"	(A)
	4"
121/8" 187/8	3" 147/8"

MODEL	А
LVSTB24	23 5/8" (600mm)
LVSTB32	31½" (800mm)
LVSTB39	39 3/8" (1000mm)

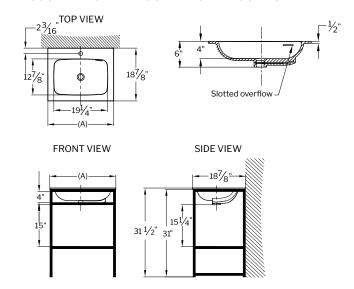
60 US | 05-2024 Tolerance on dimensions: ± 1/8" (3 mm)

SPECIFICATIONS trio FREESTANDING FRAME & COUNTERTOP

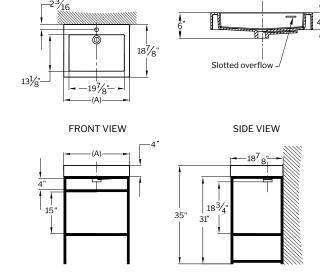
FREESTANDING FRAME & COUNTERTOP WITH APRON — ROUND SINK



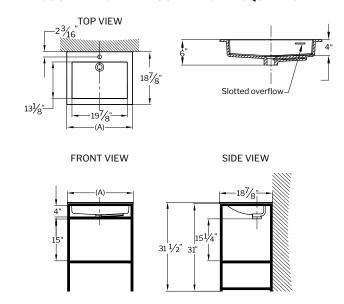
FREESTANDING FRAME & COUNTERTOP WITHOUT APRON — ROUND SINK



FREESTANDING FRAME & COUNTERTOP WITH APRON — SQUARE SINK



FREESTANDING FRAME & COUNTERTOP WITHOUT APRON — SQUARE SINK



MODEL A LVSTB24 23 5/8" (600mm) LVSTB32 31 1/2" (800mm) LVSTB39 39 3/8" (1000mm)

Tolerance on dimensions: ± 1/8" (3 mm)

62

TOP VIEW

US | 05-2024

LIMITED PRODUCT WARRANTY

This limited warranty is valid for the original end-used purchaser/consumer (herein, the "original purchaser") only and may not be transferred or assigned.

the original purchaser has not received a copy of the installation manual, it may be obtained online at www.fleurco.com or by contacting Fleurco Products Inc. at 1-800-993-0033.

Fleurco Products Inc. ("Fleurco") warrants all shower doors composed primarily of tempered glass¹, PVC seals, aluminum, stainless steel and/or brass, and its Microtek®

The original purchaser must carefully read and retain a copy of this warranty together with the original installation manual for the limited warranty purposes. If

repellant coating, as well as all acrylic shower bases and tubs composed primarily of acrylic sheet and fiberglass, to be free from defects in material and workmanship under normal use and maintenance for a period of ten (10) years from the original date of purchase.

Fleurco warrants all lighted mirrors (except LED cosmetic mirrors) and LED medicine cabinets composed primarily of glass, aluminum and electric components, medicine

cabinets, polymarble textured bases, bathroom accessories and vanities, as well as all solid surface tubs, to be free from defects in material and workmanship under normal use and maintenance for a period of years (5) years from the original date of purchase.

Fleurco warrants its LED cosmetic mirrors to be free from defects in material and workmanship under normal use and maintenance for a period of three (3) years from the original date of purchase.

The limited product warranty for Fibo by Fleurco Wall Systems is available at www.fleurco.com/fibo.

Fleurco warrants its SEKUR+ (Shatter Retention Technology) film to be free from defects in material and workmanship under normal use and maintenance for a period of (5) years from the original date of purchase.

The above-mentioned products are collectively referred to as, the "Products" and individually referred to as, a "Product" for the purposes hereof.

If used in commercial units, Fleurco warrants the Products to be free from defects in material and workmanship under normal use and maintenance for a period of one (1) year from the original date of installation.

To the maximum extent permitted under applicable law, no other representation or warranty, expressed or implied, legal or otherwise is given or made by Fleurco regarding the Products.

It is the original purchaser's obligation to verify that the Product is exempt from any defect prior to its installation.

For any claims under this limited warranty, the original purchaser is required to follow the warranty claim procedure provided for below.

Acts Invalidating Limited Warranty

This limited warranty does not apply to

- 1. Products purchased from unauthorized Fleurco distributors or resellers;
- 2. Products relocated after initial installation;
- 3. Products which are modified and/or combined with products manufactured or supplied by others, including but not limited to shading devices (eg tinting, security films, or glazings);
- 4. Products which have defects or damage which result from improper installation, negligence or accidents, or any act of God including those that take place underground including natural settlement of the structure;
- 5. Products which are damaged or deteriorated due to incorrect operating procedures and/or misuse and/or improper maintenance;
- 6. Products which have been installed contrary to Fleurco's printed installation manual;
- 7. Products which have been subjected to alteration and/or modification;
- 8. Products which have been exposed to chemicals and/or abrasive products;
- 9. Stained Products resulting from hard water, ferrous water or salty water; and
- 10. Products used on structures for which it was not designed.

To avoid improper installation/maintenance and consequently prevent potential Product breakage or damage leading to personal injuries, property damage, death, or invalidation of the limited warranty set forth herein, Fleurco recommends that its products be installed by an experienced professional in bathroom products installation.

Products that fall outside of the limited warranty provided herein remain the sole responsibility of the original purchaser without any recourse against Fleurco.

Limited Warranty Performance

In the event of any defective Product covered under this limited warranty, Fleurco will only be obligated, at Fleurco's sole option, to repair the defective part or unit of the Product or to furnish a new or rebuilt part or unit of the Product of equivalent value in exchange for the part or unit of the Product that is defective. All labour costs related to any replacement Products shall be at the cost of the original purchaser. Fleurco's aggregate liability hereunder shall be limited to the lesser of the suggested manufacturer's retail price of the Product at the moment of Purchase by the original purchaser and the actual purchase price paid for the Product by the original purchaser. Furthermore, Fleurco will not be responsible for the cost of repairs or replacement of installation materials such as tiles, marble, vanities, etc. and the labour costs related thereto.

To acquire further assistance and/or obtain warranty service, follow the instructions for the Limited Warranty Claim Form that are available online at www.fleurco.com/warranty. All limited warranty service requests must be accompanied by the original purchase receipt. Fleurco must receive the written notice within fifteen (15) days of the time the Product defect is discovered. Upon the acceptance of a warranty claim by Fleurco, Fleurco will advise the original purchaser of the corrective action, if any, that will be undertaken by Fleurco. If requested by Fleurco, the original purchaser must return any defective Product that Fleurco has agreed to replace in its original packaging (at the original purchaser).

In order for this limited warranty to be valid, the Product and its components must be accessible for on-site inspection by a representative appointed by Fleurco.

Disclaimer

To the maximum extent permitted under applicable law, Fleurco expressly disclaims and excludes any liability for consequential, special, or incidental damage nor for damage caused or resulting from fortuitous event, loss of time, loss of use, inconvenience, unnecessary expenses, labour, material or other costs with respect to the application of this limited warranty or with respect to the removal or replacement of a defective Product. Under no circumstances shall Fleurco or any of its representatives be held liable for corporeal/personal injuries to any person or damage to any property however arising. All warranties are limited to the applicable statute of limitations/ prescription periods, but in no case will they extend beyond the time periods set forth herein. The remedies provided for herein shall be limited to repair or replacement of the Product provided by this limited warranty and is the exclusive remedy with respect to any loss or damage. THERE ARE NO WARRANTIES, EXPRESS OR IMPLIED, WHICH EXTEND BEYOND THE DESCRIPTION SET FORTH HEREIN AND ANY IMPLIED WARRANTIES ARISING AT COMMON LAW OR BY STATUTE ARE EXPRESSLY DISCLAIMED BY FLEURCO.

Fleurco reserves the right to amend this limited warranty without notice at any time. Such amendment will not impact the limited warranty terms and conditions effective at the time of the purchase of the Products concerned by the original purchaser.

In case any one or more of the terms and conditions contained in this limited warranty shall, for any reason, be held invalid, illegal or unenforceable in any respect, such invalidity, illegality or unenforceablility shall not affect the other terms and conditions of the limited warranty, and this limited warranty, shall be construed as if such invalid, illegal or unenforceable provision had never been contained herein. If moreover, any one or more of the terms and conditions contained in this limited warranty shall for any reason be held to be excessively broad as to duration, geographical scope, activity or subject, it shall be construed by limiting and reducing it, as to be enforceable to the extent compatible with the applicable law as it shall then appear.



¹ Although highly unlikely, please note that due to the nature of the product, glass has an inherent possibility of breakage.

