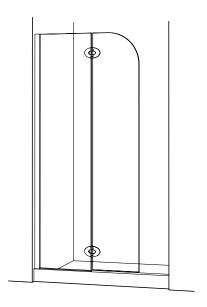
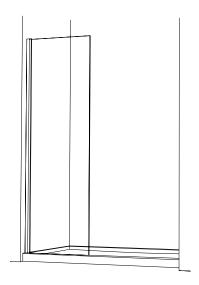
WALK-IN SHOWER SHIELDS



WALK-IN SHOWER PANELS



WALK-IN SHOWER SHIELDS



... 4-5

..6-7



CODE SYSTEM AND PRODUCT OPTIONS..... *MONACO SQUARE TOP....

Pivot shower shield with fixed panel Sizes: 24" or 33" fixed panel with 15" moveable panel SELECT 24" or 33" fixed panel with 15" moveable panel

• • c

*MONACO ROUND TOP... .8-9 Pivot shower shield with fixed panel

Sizes: 24" or 33" fixed panel with 15" moveable panel SELECT 24" or 33" fixed panel with 15" moveable panel

M • C



.10-11 Pivot shower shield with fixed panel and return panel Sizes: 23", 24", 31" or 33" fixed panel with 15" moveable panel

M • C



Pivot shower shield with fixed panel Sizes: 25" fixed panel with 15" moveable panel

M • • C



Glass surface protection



Available finishes

Chrome

Glass type

C Clear

Brushed Nickel

Matte Black

See website for more information

*Without FleurcoSEKUR+ Safety Protection (S.R.T.)

WALK-IN SHOWER PANELS





VESPERO..... Fixed shower panel Sizes: 33, 39, 45

M SEKUR* SG C

..14-15

*STATION PLUS.....24-25 Fixed shower panel Sizes: 29, 33, 39, 45

M O C C



VECTRA..... Fixed shower panel Sizes: 29, 33, 39, 45

M SEKUR* C



.16-17

*STATION26-27 Fixed shower panel

...28-29

Sizes: 30, 34

M O C C



LATITUDE Fixed shower panel Sizes: 28, 32, 38, 44

M SEKUR* C



*SIENA SOLO Pivot shower panel

Size: 34 M • • C



*PETRA22-23

Shower panel Sizes: 32, 38, 40, 45

м • С

Glass surface protection

:Microtek®

See website for more information



SEKUR* Safety protection

→ FLEURCO SEKUR

Brushed Nickel Matte Black

See information page at the end of the section

Available finishes

Chrome

Brushed Gold

C Clear

Glass type

SG Smoked Grey

*Without FleurcoSEKUR+ Safety Protection (S.R.T.)

US | 05-2024 US | 05-2024

EXAMPLE OF CODE SYSTEM

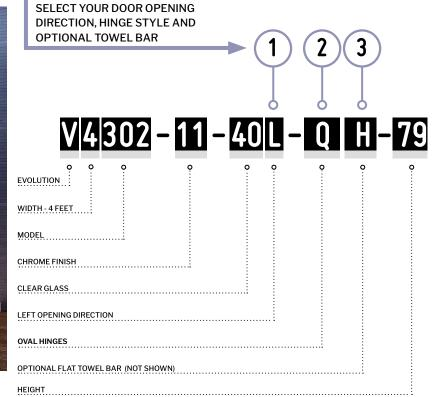
MONACO SERIES



SELECT YOUR DOOR OPENING AND HINGE STYLE	DIRECTION	→ (1	$\overline{2}$
*FOR MODELS WITH GLASS SHE	LF SUPPORT - "G'	'	
Rectangular hinges come with square			
oval hinges come with round glass			
*Available in 3/8" (10 mm) clear	glass only.		Т
VWGSS24	4 _ i 6 _		<u> </u>
VWU3324		TU L	
0 0 0 0	0	0 0	0
EVOLUTION	Ĭ	Ĭ	Ĭ
EVOLUTION :			
SQUARE TOP SHIELD:			
GLASS SHELF SUPPORT			
SHIELD			
24" FIXED PANEL			
CHROME FINISH			
CLEARGLASS			
LEFT OPENING DIRECTION			
			:

MONACO "V" SERIES





PRODUCT OPTIONS

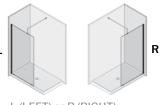
IDENTIFY OPENING DIRECTION THIS IS MANDATORY

FOR MODELS WITHOUT HINGES

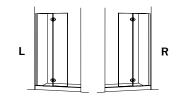
FOR MODELS WITH HINGES

VWXSS24-11-40L-M-79

OPENING DIRECTION



L (LEFT) or R (RIGHT) indicates the fixed panel location as viewed from the exterior.



WALK-IN SHOWERS

L (LEFT) or R (RIGHT) indicates where the hinges are installed on the shield panel as viewed from the exterior.

SELECT SOLID BRASS HINGE STYLE THIS IS MANDATORY

V4302-11-40L-MH-79

M Rectangular

HINGE STYLE **Q** Oval









SELECT UV BONDED TOWEL BAR **SURCHARGE APPLIES**



V4302-25-40L-MH -79

OPTIONAL FLAT TOWEL BAR

AVAILABLE FOR CERTAIN MODELS ONLY. INSTALLATION POSITION VARIES FOR EACH MODEL. SEE INDIVIDUAL MODEL PAGES FOR POSITION.



V4302-11-40L-

OPTIONAL ROUND TOWEL BAR

Available in two finishes:

Chrome - Surcharge \$406 Brushed Nickel - Surcharge \$369

MONACO Square Top

Shower shield with fixed panel without FleurcoSEKUR+ Safety Protection (S.R.T.)

3/8" (10 mm) Tempered clear glass • 79" Height (80 1/2" to top of "X" support bar, 86 3/16" to top of "V" support bar)

SELECT MONACO SQUARE
"X" SUPPORT BAR SYSTEM WITH RECTANGULAR (M) HINGES

79" H (80 ½" to top of support bar)

MODEL	FINISH	PRICE
39 1/1	6" to 40 ½16" W	
VMSXS24-11-40-79	Chrome	\$1,300
VMSXS24-25-40-79	Brushed Nickel	\$1,332
VMSXS24-33-40-79	Matte Black	\$1,352
48 ½	6" to 49 ½16" W	
VMSXS33-11-40-79	Chrome	\$1,427
VMSXS33-33-40-79	Matte Black	\$1,473

These units are universal, left and right.

For suggested shower bases, visit www.fleurco.com

MONACO SQUARE "X" SUPPORT BAR SYSTEM

 $79"\ H$ (80 $\ensuremath{\,^{1\!\!}/\!\!}2"$ to top of support bar)

MODEL	FINISH	PRICE
VWXSS24-11-40①-②-79	Chrome	\$2,363
VWXSS24-25-4079	Brushed Nickel	\$2,576

For suggested shower bases, visit www.fleurco.com

MONACO SQUARE "G" GLASS SHELF SUPPORT*

79" H

MODEL	FINISH	PRICE
VWGSS24-11-40①-②-79	Chrome	\$2,363
VWGSS24-25-4079	Brushed Nickel	\$2,576
*Glass Shelves are available	in 3/8" (10 mm) Cle	ar Glass only.

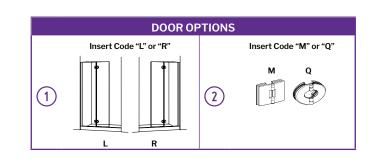
For suggested shower bases, visit www.fleurco.com

MONACO SQUARE "V" SUPPORT BAR SYSTEM

79" H (86 3/16" to top of support bar)

MODEL	FINISH	PRICE
VW4301-11-40①-②-79	Chrome	\$2,165
VW4301-25-4079	Brushed Nickel	\$2,369
VW56301-11-40①-②-79	Chrome	\$2,226
VW56301-25-4079	Brushed Nickel	\$2,410

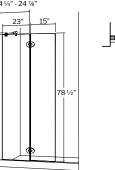
For suggested shower bases, visit www.fleurco.com

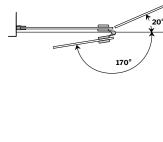


SELECT



VWXSS24

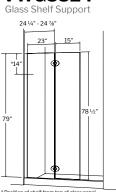




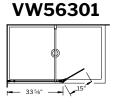
Microtek®

Glass surface protection

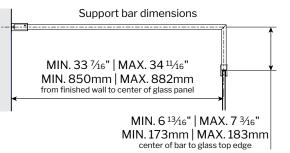
VWGSS24



VW4301



US | 05-2024





European style walk-in shower shield

Available with support bar or glass shelf (excluding SELECT) support

2 glass-to-glass hinge choices (excluding SELECT)

3/8" (10mm) clear tempered glass

Shower shield height: 79" (80 1/2" to top of the "X" support bar and 86 3/16" to top of the "V" support bar)

Chrome, Brushed Nickel & Matte Black (SELECT model only) finishes Custom sizes available





MONACO Round Top

Shower shield with fixed panel without FleurcoSEKUR+ Safety Protection (S.R.T.)

Shower shield with fixed panel without Fledroose Not. Safety Flotection (S.N.)

3/8" (10 mm) Tempered clear glass • 79" Height (80 $\frac{1}{2}$ " to top of "X" support bar, 86 $\frac{3}{16}$ " to top of "V" support bar)

SELECT MONACO ROUND

"X" SUPPORT BAR SYSTEM WITH OVAL (Q) HINGES

79" H (80 1/2" to top of support bar)

7.5 11 (80 %2 to top of suppl	ort bar)		
MODEL	FINISH	PRICE	
39 1/1	6" to 40 ½6" W		
VQRXS24-11-40-79	Chrome	\$1,300	
VQRXS24-25-40-79	Brushed Nickel	\$1,332	
VQRXS24-33-40-79	Matte Black	\$1,352	
48 ½	6" to 49 ½16" W		
VQRXS33-11-40-79	Chrome	\$1,427	
VQRXS33-33-40-79	Matte Black	\$1,473	

These units are universal, left and right.

For suggested shower bases, visit www.fleurco.com

MONACO ROUND "X" SUPPORT BAR SYSTEM

 $79"\ H$ (80 $^1\!/\!_2"$ to top of support bar)

MODEL	FINISH	PRICE
VXSS24-11-40①-②-79	Chrome	\$2,363
VXSS24-25-4079	Brushed Nickel	\$2,576

For suggested shower bases, visit www.fleurco.com

MONACO ROUND "G" GLASS SHELF SUPPORT*

79" H

MODEL	FINISH	PRICE
VGSS24-11-40①-②-79	Chrome	\$2,363
VGSS24-25-4079	Brushed Nickel	\$2,576
*Glass Shelves are available	o in 3/8" (10 mm) Clo	ar Glass only

"Glass Shelves are available in 3/8" (10 mm) Clear Glass only

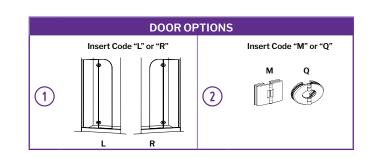
For suggested shower bases, visit www.fleurco.com

MONACO ROUND "V" SUPPORT BAR SYSTEM

79" H (86 3/16" to top of support bar)

MODEL	FINISH	PRICE
V4301-11-40①-②-79	Chrome	\$2,165
V4301-25-4079	Brushed Nickel	\$2,369
V56301-11-40①-②-79	Chrome	\$2,226
V56301-25-4079	Brushed Nickel	\$2,410

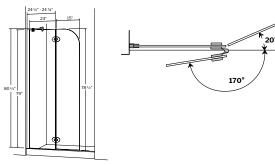
For suggested shower bases, visit www.fleurco.com



SELECT



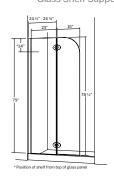
VXSS24

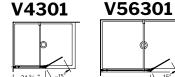


Microtek®

Glass surface protection

VGSS24







US | 05-2024

European style walk-in shower shield

Available with support bar or glass shelf (excluding SELECT) support

2 glass-to-glass hinge choices (excluding SELECT)

3/8" (10mm) clear tempered glass

Shower shield height: 79" (80 $\frac{1}{2}$ " to top of the "X" support bar and 86 $\frac{3}{16}$ " to top of the "V" support bar)

Chrome, Brushed Nickel & Matte Black (SELECT model only) finishes Custom sizes available





MONACO "V" Shower shield

Shower shield with fixed panel & return panel without FleurcoSEKUR+ Safety Protection (S.R.T.)



3/8" (10 mm) Tempered clear glass 79" Height (86 3/16" to top of support bar)

2 SIDED

ROUND MODEL	SQUARE MODEL	DIMENSION	ROUND MODEL	SQUARE MODEL	FINISH	PRICE
		[
		32 7/8"	V4302-11-40①-②③-79	VW4302-11-40①-②③-79	Chrome	\$2,916
		15'	V4302-25-4079	VW4302-25-4079	Brushed Nickel	\$3,119
Show	vn with optional to	24 9/16" wel bar				
		32.778"	V56302-11-40①-②③-79	VW56302-11-40①-②③-79	Chrome	\$3,028
			V56302-25-4079	VW56302-25-4079	Brushed Nickel	\$3,213
5	Shown with option	33 5/8" \(\frac{1}{2}\) al towel bar				
		33.7/6"	V4304-11-40①-②③-79	VW4304-11-40①-②③-79	Chrome	\$3,167
		1	V4304-25-4079	VW4304-25-4079	Brushed Nickel	\$3,397
		23 1/8"				
	33.7/8"		V56304-11-40①-②③-79	VW56304-11-40①-②③-79	Chrome	\$3,321
	T 33		V56304-25-4079	VW56304-25-4079	Brushed Nickel	\$3,566

For suggested shower bases, visit www.fleurco.com

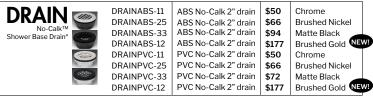
SOME MODELS ARE CUSTOMIZEABLE WITH THE "X" SUPPORT BAR AND A U-CHANNEL. CONTACT CUSTOMER SERVICE FOR DETAILS.

DOOR OPTIONS


Insert Code "M" or "Q"

ALL DRAINS SOLD SEPARATELY

Insert Code "L" or "R"



^{*}Please check local codes to ensure appropriate drain specifications For AU (Aurora) bases, please see specialty section in the bases booklet



Chrome - Surcharge \$406 Brushed Nickel - Surcharge \$369



US | 05-2024

Support Bar System - "V" MONACO MONACO "V" Shower Shield Walk-in shower shield with fixed panel & return panel

European style walk-in shower shield

2 glass-to-glass hinge choices

3/8" (10mm) clear tempered glass

Shower shield height: 79" (86 3/16" to top of the support bar)

Chrome & Brushed Nickel finishes

Custom sizes available





SIENA Shower Shield

US | 05-2024

Pivot shower shield with fixed panel without FleurcoSEKUR+ Safety Protection (S.R.T.) Glass surface protection

1/4" (6 mm) Tempered clear glass • 75" Height (76 1/2" to top of support bar)

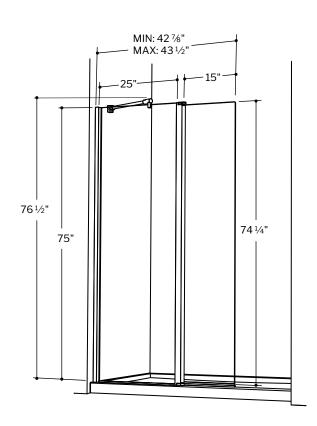
SHOWER PANEL

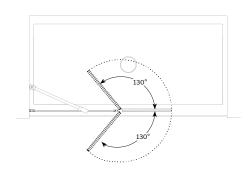
Fixed panel 25" W · Moveable panel 15" W 75" H (76 ½" to top of support bar)

MODEL	FINISH	PRICE
ESS24-11-40	Chrome	\$1,075
ESS24-25-40	Brushed Nickel	\$1,106
ESS24-33-40	Matte Black	\$1,138

Fits any base 48" and larger.

For suggested shower bases, visit www.fleurco.com





ALL DRAINS SOLD SEPARATELY

DRAIN No-Calk TM Shower Base Drain*	DRAINABS-11 DRAINABS-25 DRAINABS-33 DRAINABS-12 DRAINPVC-11 DRAINPVC-25 DRAINPVC-33	ABS No-Calk 2" drain ABS No-Calk 2" drain ABS No-Calk 2" drain ABS No-Calk 2" drain PVC No-Calk 2" drain PVC No-Calk 2" drain PVC No-Calk 2" drain	\$50 \$66 \$94 \$177 \$50 \$66 \$72	Chrome Brushed Nickel Matte Black Brushed Gold Chrome Brushed Nickel Matte Black
	DRAINPVC-12	PVC No-Calk 2" drain	\$177	Brushed Gold NEW

*Please check local codes to ensure appropriate drain specifications For AU (Aurora) bases, please see specialty section in the bases booklet





European water deflection system 130° outward and 130° inward opening Reversible left or right side installation 1/4" (6mm) clear tempered glass Shower shield height: 75" (76 ½" to top of support bar) Chrome, Brushed Nickel & Matte Black finishes





VESPERO Shower Panel





1/4" (6 mm) Tempered glass 79" Height (79 1/4" to top of support bar) 86" Height (86 1/4" to top of support bar)

SHOWER PANEL 33

32 1/16" to 32 3/4" W

MODEL	FINISH	GLASS	HEIGHT	PRICE
VSP33-33-40-79	Matte Black	Clear	79"	\$759
VSP33-33-30-79	Matte Black	Smoked Grey	79"	\$772
VSP33-12-40-79	Brushed Gold	Clear	79"	\$929
VSP33-12-30-79	Brushed Gold	Smoked Grey	79"	\$944
VSP33-33-40-86	Matte Black	Clear	86"	\$784
VSP33-33-30-86	Matte Black	Smoked Grey	86"	\$796
VSP33-12-40-86	Brushed Gold	Clear	86"	\$953
VSP33-12-30-86	Brushed Gold	Smoked Grey	86"	\$969

Support bar dimensions

47" MAX

Wall to edge of the frame

2"

For suggested shower bases, visit www.fleurco.com.

SHOWER PANEL 39

38 1/16" to 38 3/4" W

MODEL	FINISH	GLASS	HEIGHT	PRICE
VSP39-33-40-79	Matte Black	Clear	79"	\$816
VSP39-33-30-79	Matte Black	Smoked Grey	79"	\$828
VSP39-12-40-79	Brushed Gold	Clear	79"	\$993
VSP39-12-30-79	Brushed Gold	Smoked Grey	79"	\$1,009
VSP39-33-40-86	Matte Black	Clear	86"	\$833
VSP39-33-30-86	Matte Black	Smoked Grey	86"	\$846
VSP39-12-40-86	Brushed Gold	Clear	86"	\$1,010
VSP39-12-30-86	Brushed Gold	Smoked Grey	86"	\$1,027

For suggested shower bases, visit www.fleurco.com.

SHOWER PANEL 45

44 1/16" to 44 3/4" W

MODEL	FINISH	GLASS	HEIGHT	PRICE
VSP45-33-40-79	Matte Black	Clear	79"	\$872
VSP45-33-30-79	Matte Black	Smoked Grey	79"	\$885
VSP45-12-40-79	Brushed Gold	Clear	79"	\$1,058
VSP45-12-30-79	Brushed Gold	Smoked Grey	79"	\$1,074
VSP45-33-40-86	Matte Black	Clear	86"	\$891
VSP45-33-30-86	Matte Black	Smoked Grey	86"	\$903
VSP45-12-40-86	Brushed Gold	Clear	86"	\$1,076
VSP45-12-30-86	Brushed Gold	Smoked Grey	86"	\$1,093

For suggested shower bases, visit www.fleurco.com.







Ultra modern European design

Easy installation

Hidden anchoring system

1/4" (6mm) clear or smoked grey glass

Shower panel heights: 79" ($79\frac{1}{4}$ " to top of support bar) & 86" ($86\frac{1}{4}$ " to top of support bar)

Matte Black & Brushed Gold finishes







VECTRA Shower Panel

Fixed panel

3/8" (10 mm) Tempered clear glass 79" Height (80" to top of support bar)

SHOWER PANEL 29

29 5/8" W x 79" H (80" to top of support bar)

MODEL	FINISH	PRICE
VTR29-33-40①	Matte Black	\$1,643

For suggested shower bases, visit www.fleurco.com.

SHOWER PANEL 33

33" W x 79" H (80" to top of support bar)

MODEL	FINISH	PRICE
VTR33-33-40①	Matte Black	\$1,712

For suggested shower bases, visit www.fleurco.com

SHOWER PANEL 39

 $39"\,W\,x\,79"\,H$ (80" to top of support bar)

MODEL	FINISH	PRICE
VTR39-33-40①	Matte Black	\$1,752

For suggested shower bases, visit www.fleurco.com.

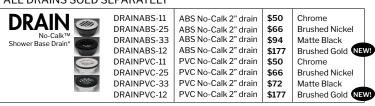
SHOWER PANEL 45

 $45\,{}^5\!/\!\!\mathrm{s"}$ W x 79 " H (80" to top of support bar)

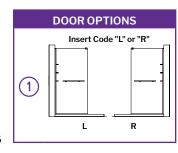
MODEL	FINISH	PRICE
VTR45-33-40①	Matte Black	\$1,835

For suggested shower bases, visit www.fleurco.com.

ALL DRAINS SOLD SEPARATELY

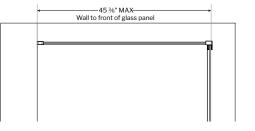


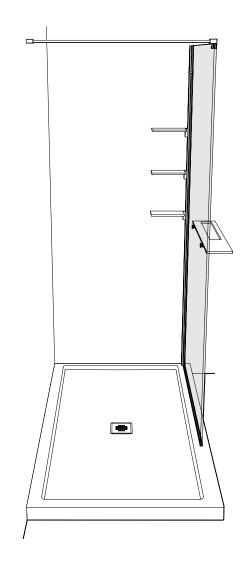
*Please check local codes to ensure appropriate drain specifications For AU (Aurora) bases, please see specialty section in the bases booklet





Support bar dimensions











3 metal shelves integrated to the wall jamb

Towel bar and tray integrated in a single accessory

3/8" (10mm) clear tempered glass

Shower panel height: 79" (80" to top of support bar)

Matte Black finish





US | 05-2024 **20**

Fixed panel

5/16" (8 mm) Tempered clear glass 79" Height (80" to top of support bar bracket)



SINGLE THRESHOLD

	DIMENSION	MODEL	FINISH	PRICE
48" x 36" base	28 ½" 17 ½"	LAV28-33-43-79	Matte Black	\$852
60" x 36" base	32 1/2" 25 1/2"	LAV32-33-43-79	Matte Black	\$904
48" x 36" base 60" x 36" base	381/2"	LAV38-33-43-79	Matte Black	\$953
48" x 36" base 60" x 36" base 72" x 36" base	441/2"	LAV44-33-43-79	Matte Black	\$1,039

For suggested shower bases, visit www.fleurco.com



Fixed panel

5/16" (8 mm) Tempered clear glass 79" Height (80" to top of support bar bracket)



2 SIDED

ZOIDED				
	DIMENSION	MODEL	FINISH	PRICE
60" x 32" base	321/2" 241/4"	LAV3228-33-43-79	Matte Black	\$1,755
60" x 36" base	32 ½" 24 ¼4"	LAV3232-33-43-79	Matte Black	\$1,807
72" x 36" base	** ** ** ** ** ** ** ** ** ** ** ** **	LAV4432-33-43-79	Matte Black	\$1,942

For suggested shower bases, visit www.fleurco.com

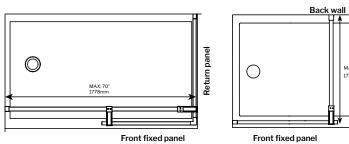
More size options available. See website for more information.

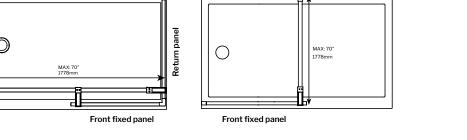
CORNER

O I I I I I I I I I I I I I I I I I I I				
	DIMENSION	MODEL	FINISH	PRICE
48" x 36" base	33.1/2"	LAV3832C-33-43-79	Matte Black	\$1,859
60" x 36" base	33 1/4" - 33 3/4"	LAV4432C-33-43-79	Matte Black	\$1,942

For suggested shower bases, visit www.fleurco.com

More size options available. See website for more information.



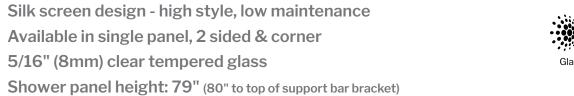


WALK-IN SH

Matte Black finish











22

PETRA "V" Shower Panel

Microtek®

FLEURCO

Glass surface protection

Fixed panel & return panel without FleurcoSEKUR+ Safety Protection (S.R.T.)

3/8" (10 mm) Tempered clear glass • 79" Height (86 3/16" to top of support bar)

SINGLE THRESHOLD

	DIMENSION	MODEL	FINISH	PRICE
	V56309/1-11-40①-79	Chrome	\$1,340	
	→ 32 13/16° →	V56309/1-25-4079	Brushed Nickel	\$1,423
	40 5/16"	V56310-11-40①-79	Chrome	\$1,402
		V56310-25-4079	Brushed Nickel	\$1,479
		V56317-11-40①-79	Chrome	\$1,372
	38 3/4*	V56317-25-4079	Brushed Nickel	\$1,441
	V56318-11-40①-79	Chrome	\$1,472	
	45 3/8"	V56318-25-4079	Brushed Nickel	\$1,538

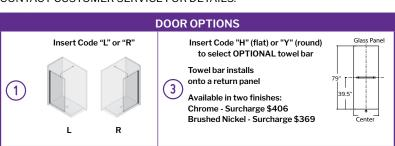
2 SIDED

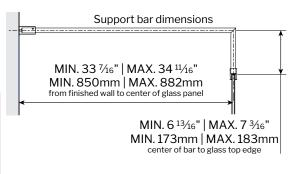
	DIMENSI	ON	MODEL	FINISH	PRICE
		2.7/8"	V56312-11-40①-③-79	Chrome	\$2,197
Shown wi	ith optional towel bar	32 13/16"	V56312-25-4079	Brushed Nickel	\$2,280
		© 27/8"—	V6310-11-40①-③-79	Chrome	\$2,290
Shown wi	ith optional towel bar	40 5/16" -	V6310-25-4079	Brushed Nickel	\$2,369

For suggested shower bases, visit www.fleurco.com

SOME MODELS ARE CUSTOMIZEABLE WITH THE "X" SUPPORT BAR AND A U-CHANNEL.

CONTACT CUSTOMER SERVICE FOR DETAILS.







European style walk-in shower panel 3/8" (10mm) clear tempered glass
Shower panel height: 79" (86 ¾6" to top of the support bar)
Chrome & Brushed Nickel finishes
Custom sizes available





STATIONPLUS

Fixed panel without FleurcoSEKUR+ Safety Protection (S.R.T.)



3/8" (10 mm) Tempered clear glass • 79" Height (80 1/2" to top of support bar)

SHOWER PANEL 29

29 3/8" to 29 7/8" W x 79" H (80 1/2" to top of support bar)

	· · · · · · · · · · · · · · · · · · ·	
MODEL	FINISH	PRICE
VLS29-11-40-79	Chrome	\$664
VLS29-25-40-79	Brushed Nickel	\$673
VLS29-33-40-79	Matte Black	\$682
VLS29-12-40-79 NEW	Brushed Gold	\$789

For suggested shower bases, visit www.fleurco.com

SHOWER PANEL 33

 $32\,{}^{3}\!/\!{}_{4}$ " to $33\,{}^{1}\!/\!{}_{4}$ " W x 79 " H (80 ${}^{1}\!/\!{}_{2}$ " to top of support bar)

MODEL	FINISH	PRICE
VLS33-11-40-79	Chrome	\$705
VLS33-25-40-79	Brushed Nickel	\$711
VLS33-33-40-79	Matte Black	\$719
VLS33-12-40-79 NEW	Brushed Gold	\$799

For suggested shower bases, visit www.fleurco.com

SHOWER PANEL 39

 $38\frac{3}{4}$ " to $39\frac{1}{4}$ " W x 79" H (80\frac{1}{2}" to top of support bar)

MODEL	FINISH	PRICE
VLS39-11-40-79	Chrome	\$755
VLS39-25-40-79	Brushed Nickel	\$763
VLS39-33-40-79	Matte Black	\$771
VLS39-12-40-79 NEW	Brushed Gold	\$810

For suggested shower bases, visit www.fleurco.com

SHOWER PANEL 45

 $45\,\%$ " to $45\,\%$ " W x 79 " H (80 ½" to top of support bar)

MODEL	FINISH	PRICE
VLS45-11-40-79	Chrome	\$803
VLS45-25-40-79	Brushed Nickel	\$813
VLS45-33-40-79	Matte Black	\$822
VLS45-12-40-79 NE	N Brushed Gold	\$837

For suggested shower bases, visit www.fleurco.com

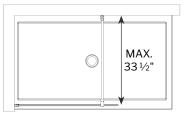
ALL DRAINS SOLD SEPARATELY

, (EE DI () (III (O O O ED O				
DRAIN No-Calk™ Shower Base Drain*	DRAINABS-11 DRAINABS-25 DRAINABS-33 DRAINABS-12 DRAINPVC-11 DRAINPVC-25 DRAINPVC-33 DRAINPVC-12	ABS No-Calk 2" drain ABS No-Calk 2" drain ABS No-Calk 2" drain ABS No-Calk 2" drain PVC No-Calk 2" drain PVC No-Calk 2" drain PVC No-Calk 2" drain PVC No-Calk 2" drain	\$50 \$66 \$94 \$177 \$50 \$66 \$72 \$177	Chrome Brushed Nickel Matte Black Brushed Gold Chrome Brushed Nickel Matte Black Brushed Gold
*Diana alead, land and a ta analysa annun siste due in annuifications				

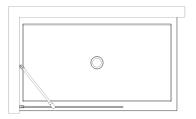
*Please check local codes to ensure appropriate drain specifications For AU (Aurora) bases, please see specialty section in the bases booklet



Support bar installation from back wall to fixed panel



Support bar installation from side wall to fixed panel



US | 05-2024





Fixed shower panel

Left or right configuration

PV support bar (maximum 33 1/2" from back wall)

Dual installation of support bar

3/8" (10mm) clear tempered glass

Shower panel height: 79" (80 ½" to top of support bar)

Chrome, Brushed Nickel, Matte Black & Brushed Gold finishes





STATION Shower Panel

Microtek®

→ FLEURCO

Glass surface protection

Fixed panel without FleurcoSEKUR+ Safety Protection (S.R.T.)

3/8" (10 mm) Tempered clear glass • 79" Height

SHOWER PANEL 30

29 $\frac{3}{4}$ " to 30 $\frac{3}{8}$ " W x 79" H

MODEL	FINISH	PRICE
VSXS30-11-40-79	Chrome	\$621
VSXS30-25-40-79	Brushed Nickel	\$638
VSXS30-33-40-79	Matte Black	\$652
VSXS30-12-40-79 NEW	Brushed Gold	\$745

For suggested shower bases, visit www.fleurco.com

SHOWER PANEL 34

33 3/4" to 34 3/8" W x 79" H

FINISH	PRICE
Chrome	\$683
Brushed Nickel	\$697
Matte Black	\$712
Brushed Gold	\$819
	Chrome Brushed Nickel

For suggested shower bases, visit www.fleurco.com

ALL DRAINS SOLD SEPARATELY

, (EE DIO (1110 00ED	OLI / III / II LLI			
DRAIN 📨	DRAINABS-11	ABS No-Calk 2" drain	\$50	Chrome
	DRAINABS-25	ABS No-Calk 2" drain	\$66	Brushed Nickel
No-Calk™ Shower Base Drain*	DRAINABS-33	ABS No-Calk 2" drain	\$94	Matte Black
Shower base Drain	DRAINABS-12	ABS No-Calk 2" drain	\$177	Brushed Gold NEW
	DRAINPVC-11	PVC No-Calk 2" drain	\$50	Chrome
	DRAINPVC-25	PVC No-Calk 2" drain	\$66	Brushed Nickel
	DRAINPVC-33	PVC No-Calk 2" drain	\$72	Matte Black
	DRAINPVC-12	PVC No-Calk 2" drain	\$177	Brushed Gold NEW

*Please check local codes to ensure appropriate drain specifications For AU (Aurora) bases, please see specialty section in the bases booklet





Fixed shower panel

3/8" (10mm) clear tempered glass

Shower panel height: 79"

Chrome, Brushed Nickel, Matte Black & Brushed Gold finishes





SIENA Solo Shower Panel

Microtek

→ FLEURCC
Glass surface protection

US | 05-2024

Pivot shower panel without FleurcoSEKUR+ Safety Protection (S.R.T.)

1/4" (6 mm) Tempered clear glass • 75" Height

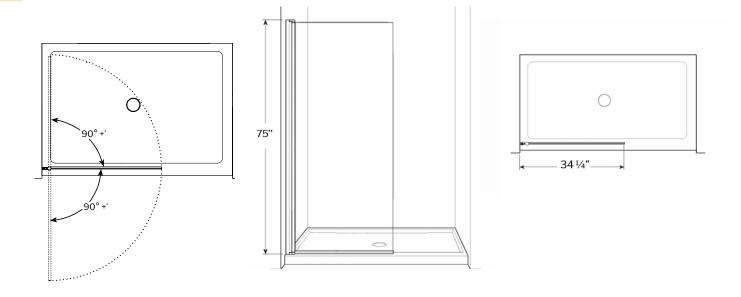
PIVOT SHOWER PANEL 34

Panel 34 1/4" W x 75" H

MODEL	FINISH	PRICE
EST34-11-40	Chrome	\$976
EST34-25-40	Brushed Nickel	\$1,007
EST34-33-40	Matte Black	\$1,039

Fits any base 48" and larger.

For suggested shower bases, visit www.fleurco.com



*Panel can go past 90° but may come in contact with wall

ALL DRAINS SOLD SEPARATELY

DRAIN No-Calk TM Shower Base Drain*	DRAINABS-11 DRAINABS-25 DRAINABS-33 DRAINABS-12 DRAINPVC-11 DRAINPVC-23	ABS No-Calk 2" drain ABS No-Calk 2" drain ABS No-Calk 2" drain ABS No-Calk 2" drain PVC No-Calk 2" drain PVC No-Calk 2" drain	\$50 \$66 \$94 \$177 \$50 \$66	Chrome Brushed Nickel Matte Black Brushed Gold Chrome Brushed Nickel
	DRAINPVC-33	PVC No-Calk 2" drain	\$72	Matte Black
	DRAINPVC-12	PVC No-Calk 2" drain	\$177	Brushed Gold NEW!

*Please check local codes to ensure appropriate drain specifications For AU (Aurora) bases, please see specialty section in the bases booklet





Pivot glass shower panel
90° outward and 90° inward opening
Reversible left or right side installation
1/4" (6mm) clear tempered glass
Shower panel height: 75"
Chrome, Brushed Nickel & Matte Black finishes







SAFETY PROTECTION (S.R.T.)

WHAT IS FLEURCOSEKUR* SAFETY PROTECTION (S.R.T.)?

FLEURCOSEK $\bigcup \mathbb{R}^+$ SAFETY PROTECTION (S.R.T.) is a transparent film bonded directly onto the glass panel by means of an adhesive to improve safety by retaining the pieces together in the event of glass breakage.

WHAT ARE THE BENEFITS OF FLEURCOSEKUR* SAFETY PROTECTION (S.R.T.)?

FLEURCOSEKUR* SAFETY PROTECTION (S.R.T.) film provides an added layer of security for you and your family. In the event of an accident, FLEURCOSEKUR* SAFETY PROTECTION (S.R.T.) prevents the tempered glass door from shattering into thousands of pieces which could cause damage.

HOW IS FLEURCOSEKUR* SAFETY PROTECTION (S.R.T.) APPLIED?

Application is performed by a specialized machine.

The film is always installed on the exterior side of the panels as to not affect the Microtek® coating on the interior.

HOW DURABLE IS FLEURCOSEKUR* SAFETY PROTECTION (S.R.T.)?

FLEURCOSEKUR* SAFETY PROTECTION (S.R.T.) is very durable. It has been tested for long-term usage against chemicals and normal wear and meets the required standards.

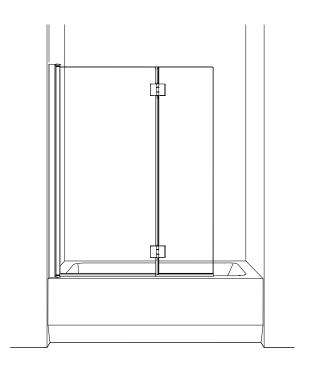
HOW DO I CLEAN GLASS TREATED WITH FLEURCOSEKUR* SAFETY PROTECTION (S.R.T.)?

No abrasive materials should be used in cleaning a FLEURCOSEKUR* SAFETY PROTECTION (S.R.T.) treated shower door. Cleaning with a damp cloth using a mixture of vinegar/mild soap with water is recommended.

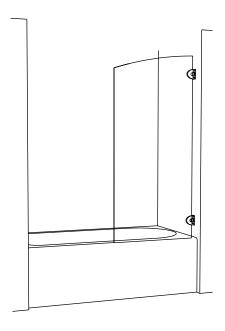


30 US | 05-2024

WALK-IN TUB SHIELDS



WALK-IN TUB PANELS



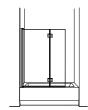
FLEURCO INC. **USA EAST** Tel: 856.778.0110 | Toll Free: 1.888.568.2121 | Fax: 1.888.854.1020 FLEURCO INC. **USA MIDWEST** Tel: 630.607.0847 | Toll Free: 1.888.263.3651 | Fax: 331.225.2549 FLEURCO INC. **USA WEST** Tel: 562.368.8800 | Toll Free: 1.877.413.2880 | Fax: 562.368.8812

. 12-13

.. 16-17

.20-21

WALK-IN TUB SHIELDS



WALK-IN TUB PANELS





*MONACO SQUARE TOP 4-5 Pivot tub shield with fixed panel

Sizes: 24" fixed panel with 15" moveable panel SELECT 24" fixed panel with 15" moveable panel

M • C



*MONACO ROUND TOP.... ..6-7 Pivot tub shield with fixed panel

Sizes: 24" fixed panel with 15" moveable panel SELECT 24" fixed panel with 15" moveable panel

M • C



.8-9 Bi-fold pivot tub shield

Sizes: 27" fixed panel with 15" moveable panel

M • • C



*SIENA10-11 Pivot tub shield with fixed panel

Sizes: 25" fixed panel with 15" moveable panel

м • • с

Glass surface protection



Available finishes Glass type

C Clear

Chrome

Brushed Nickel

Matte Black

See website for more information

*Without FleurcoSEKUR+ Safety Protection (S.R.T.)



VECTRA..... Fixed tub panel

Size: 33

M SEKUR* C



LATITUDE14-15 Fixed tub panel

Sizes: 28, 32

M SEKUR* C



*SOLO.. Pivot tub panel Size: 29

SELECT 29



*STATION18-19 Fixed tub panel

Sizes: 30, 34 M • C



*SIENA SOLO. Pivot tub panel Size: 34



Glass surface protection



See website for more information

SEKUR* Safety protection

FLEURCO SEKUR

end of the section

Matte Black See information page at the

Glass type

C Clear

Brushed Nickel

Available finishes

Chrome

*Without FleurcoSEKUR+ Safety Protection (S.R.T.)

US | 05-2024 US | 05-2024

MONACO Square Top Tub Shield

Pivot tub shield with fixed panel without FleurcoSEKUR+ Safety Protection (S.R.T.)



3/8" (10 mm) Tempered clear glass

58" Height (59½" to top of "X" support bar)

SELECT MONACO SQUARESUPPORT BAR SYSTEM WITH RECTANGULAR (M) HINGES

58" H ($59\frac{1}{2}$ " to top of support bar)

MODEL	FINISH	PRICE
VMSXT24-11-40	Chrome	\$1,225
VMSXT24-25-40	Brushed Nickel	\$1,260
VMSXT24-33-40	Matte Black	\$1,277

This unit is universal, left and right.

MONACO SQUARE "X" SUPPORT BAR SYSTEM

58" H (59 ½" to top of support bar)

MODEL	FINISH	PRICE
VWXSH24-11-40①-②	Chrome	\$2,239
VWXSH24-25-40	Brushed Nickel	\$2,488

MONACO SQUARE "G" GLASS SHELF SUPPORT*

58" H

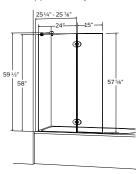
MODEL	FINISH	PRICE
VWGSH24-11-40①-②	Chrome	\$2,239
VWGSH24-25-40	Brushed Nickel	\$2,488

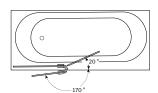
*Glass Shelves are available in 3/8" (10 mm) Clear Glass only

SELECT

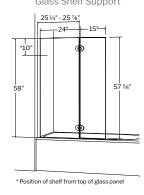




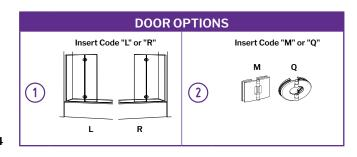




VWGSH24



See page 18 for return panel option.







Square top shield with fixed panel

170° outward and 20° inward opening

Reversible left or right side installation

2 glass-to-glass hinge choices (excluding SELECT)

3/8" (10mm) clear tempered glass

Tub shield height: 58" (59 ½" to top of support bar)

Chrome, Brushed Nickel & Matte Black (SELECT model only) finishes





MONACO Round Top Tub Shield

Pivot tub shield with fixed panel without FleurcoSEKUR+ Safety Protection (S.R.T.)



3/8" (10 mm) or 1/4" (6 mm) Tempered clear glass

58" Height (59 1/2" to top of "X" support bar)

SELECT MONACO ROUND

SUPPORT BAR SYSTEM WITH OVAL (Q) HINGES

58" H ($59\frac{1}{2}$ " to top of support bar)

MODEL	FINISH	PRICE
3/8" (1	10 mm) clear tempered glass	
VQRXT24-11-40	Chrome	\$1,225
VQRXT24-25-40	Brushed Nickel	\$1,260
VQRXT24-33-40	Matte Black	\$1,277
1/4" (6	6 mm) clear tempered glass	
VQRST24-11-40	Chrome	\$946
VQRST24-25-40	Brushed Nickel	\$962
VQRST24-33-40	Matte Black	\$979

These units are universal, left and right.

MONACO ROUND "X" SUPPORT BAR SYSTEM

58" H (59 ½" to top of support bar)

MODEL	FINISH	PRICE
3/8" (10 mm) clear tempered glass		
VXSH24-11-40①-②	Chrome	\$2,239
VXSH24-25-40	Brushed Nickel	\$2,488

MONACO ROUND "X" SUPPORT BAR SYSTEM

 $58"\ H$ (59 $^{1}\!/\!_{2}"$ to top of support bar)

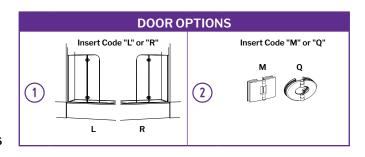
MODEL	FINISH	PRICE
1/4" (6 mn	n) clear tempered glass	
VSH24-11-40①-②	Chrome	\$1,609
VSH24-25-40	Brushed Nickel	\$1,861
Above models are only available with the support bar		

MONACO ROUND "G" GLASS SHELF SUPPORT*

58" H

MODEL	FINISH	PRICE
3/8" (10 mn	n) clear tempered glass	
VGSH24-11-40①-②	Chrome	\$2,239
VGSH24-25-40	Brushed Nickel	\$2,488
*Glass Shelves are availa	able in 3/8" (10 mm) Cle	ar Glass only.

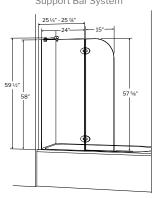
See page 18 for return panel option.

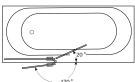


SELECT

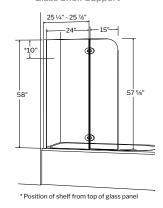


VXSH24





VGSH24







Round top shield with fixed panel

170° outward and 20° inward opening

Reversible left or right side installation

2 glass-to-glass hinge choices (excluding SELECT)

3/8" (10mm) clear tempered glass 1/4" (6mm) clear tempered glass

Tub shield height: 58" (59 1/2" to top of support bar)

Chrome, Brushed Nickel & Matte Black (SELECT model only) finishes





SIENA Duo Tub Shield

Bi-fold pivot tub shield without FleurcoSEKUR+ Safety Protection (S.R.T.)

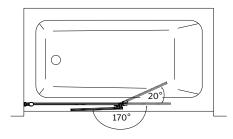


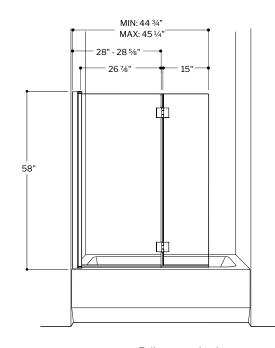
1/4" (6 mm) Tempered clear glass • 58" Height

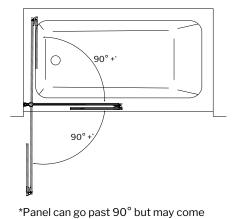
TUB SHIELD

Moving Panel 26 % " W • Small Shield 15" W x 58" H

MODEL	FINISH	PRICE
ESHB26-11-40	Chrome	\$1,182
ESHB26-25-40	Brushed Nickel	\$1,215
ESHB26-33-40	Matte Black	\$1,252







in contact with wall

Fully opened unit









Bi-fold glass panels allowing full access to faucet and tub European water deflection system 90° outward and 90° inward opening for large panel 170° outward and 20° inward opening for small shield Reversible left or right side installation 1/4" (6mm) clear tempered glass Tub shield height: 58" Chrome, Brushed Nickel & Matte Black finishes





US | 05-2024

SIENA Tub Shield

Pivot tub shield with fixed panel without FleurcoSEKUR+ Safety Protection (S.R.T.)

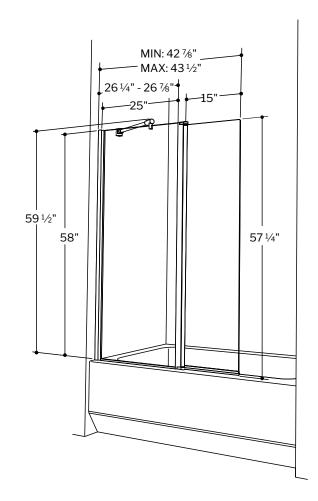


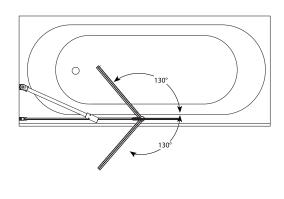
1/4" (6 mm) Tempered clear glass • 58" Height (59½" to top of support bar)

TUB SHIELD

Large Panel 25" W, Moving Shield 15" W x 58" H $(59\frac{1}{2}$ " to top of support bar)

MODEL	FINISH	PRICE
ESH24-11-40	Chrome	\$976
ESH24-25-40	Brushed Nickel	\$1,007
ESH24-33-40	Matte Black	\$1,039









European water deflection system
130° outward and 130° inward opening
Reversible left or right side installation
1/4" (6mm) clear tempered glass
Tub shield height: 58" (59½" to top of support bar)
Chrome, Brushed Nickel & Matte Black finishes





VECTRA Tub Panel

Fixed panel

3/8" (10 mm) Tempered clear glass 66" Height (67" to top of support bar)


TUB PANEL 33

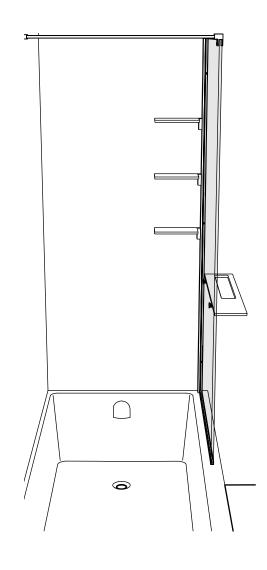
33" W x 66" H (67" to top of support bar)

MODEL	FINISH	PRICE
VTRT33-33-40①	Matte Black	\$1,670



Support bar dimensions







US | 05-2024



FLEURCO"SEKUR*

SAFETY PROTECTION (S.R.T.)

3 metal shelves integrated to the wall jamb

Towel bar and tray integrated in a single accessory

3/8" (10mm) clear tempered glass

Tub panel height: 66" (67" to top of support bar)

Matte Black finish



DOOR OPTIONS

WALK-IN TUB PANELS



Fixed tub panel

5/16" (8 mm) Tempered clear glass 66" Height (66 3/4" to top of support bar)

TUB PANEL 28

 $28\,{}^1\!/\!{}^2$ W x 66 H (66 ${}^3\!/\!{}^4$ to top of support bar)

MODEL	FINISH	PRICE
LAVT28-33-43	Matte Black	\$650

TUB PANEL 32

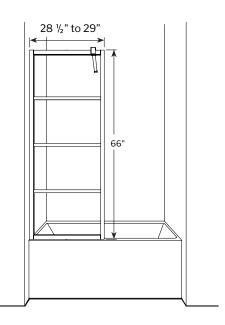
32 ½" W x 66" H (66 ¾" to top of support bar)

MODEL	FINISH	PRICE
LAVT32-33-43	Matte Black	\$687

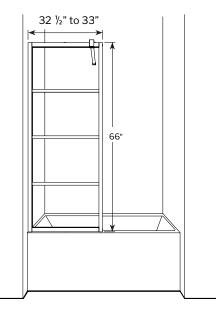


These units are reversible.

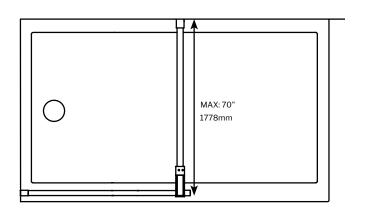
LAVT28



LAVT32



US | 05-2024











Silk screen design - high style, low maintenance 5/16" (8mm) clear tempered glass Tub panel height: 66" (66 3/4" to top of support bar) Matte Black finish



Pivot tub panel without FleurcoSEKUR+ Safety Protection (S.R.T.)

Microtek® Glass surface protection

3/8" (10 mm) Tempered clear glass • 63" Height 1/4" (6 mm) Tempered clear glass • 63" Height

SELECT SOLO ROUND TOP

WITH OVAL (Q) HINGES

29" W x 63" H

MODEL	FINISH	PRICE
3/8" (10 mm) clear tempered glass	,
VQRXT029-11-40	Chrome	\$617
VQRXT029-25-40	Brushed Nickel	\$638
VQRXT029-33-40	Matte Black	\$648

This unit is universal, left and right.

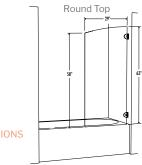
SELECT SOLO SQUARE TOP WITH RECTANGULAR (M) HINGES

29" W x 63" H

MODEL	FINISH	PRICE
3/8" (10 mm)	clear tempered glass	
VMSXT029-11-40	Chrome	\$617
VMSXT029-25-40	Brushed Nickel	\$638
VMSXT029-33-40	Matte Black	\$648

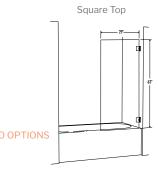
This unit is universal, left and right.

SELECT









SOLO ROUND TOP

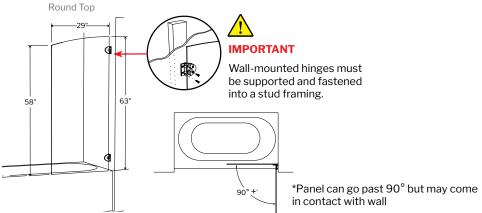
29" W x 63" H

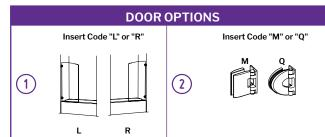
MODEL	FINISH	PRICE
3/8" (10 mr	n) clear tempered gla	ISS
VXT029-11-40①-②	Chrome	\$1,518
VXT029-25-40	Brushed Nickel	\$1,631

SOLO ROUND TOP

29" W x 63" H

MODEL	FINISH	PRICE
1/4" (6 mr	S	
VT029-11-40①-②	Chrome	\$1,238
VT029-25-40	Brushed Nickel	\$1,355









90° outward opening

Reversible left or right side installation

2 wall-mount hinge choices (excluding SELECT)

3/8" (10mm) clear tempered glass

1/4" (6mm) clear tempered glass (excluding SELECT)

Tub panel height: 63"

Chrome, Brushed Nickel & Matte Black (SELECT model only) finishes





STATION Fixed Tub Panel

Fixed tub panel without FleurcoSEKUR+ Safety Protection (S.R.T.)

- Tined tab parior without Floar cooling Trottoction (c.i.t.

3/8" (10 mm) Tempered clear glass • 58" Height



29 3/4" to 30 3/8" x 58" H

TUB PANEL 30

MODEL	FINISH	PRICE
VSXT30-11-40	Chrome	\$460
VSXT30-25-40	Brushed Nickel	\$476
VSXT30-33-40	Matte Black	\$481

This unit is universal, left and right.

Can also be used as a return panel.

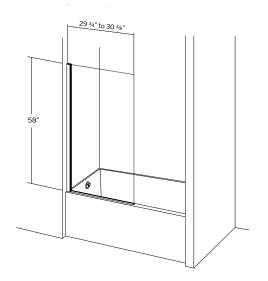
TUB PANEL 34

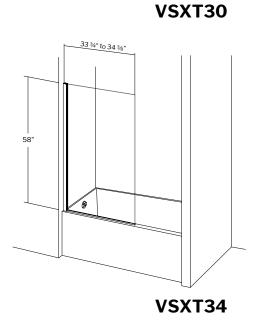
33 3/4" to 34 3/8" x 58" H

MODEL	FINISH	PRICE
VSXT34-11-40	Chrome	\$504
VSXT34-25-40	Brushed Nickel	\$528
VSXT34-33-40	Matte Black	\$536

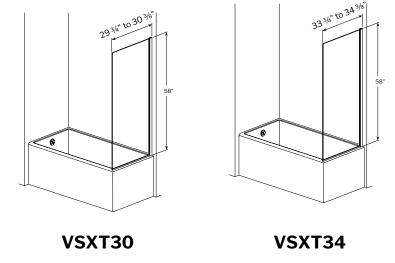
This unit is universal, left and right.

Can also be used as a return panel.





Can also be used as a return panel.





US | 05-2024



Fixed tub panel
Reversible left or right side installation
3/8" (10mm) clear tempered glass
Tub panel height: 58"
Chrome, Brushed Nickel & Matte Black finishes





SIENA Solo Tub Panel

Pivot tub panel without FleurcoSEKUR+ Safety Protection (S.R.T.)

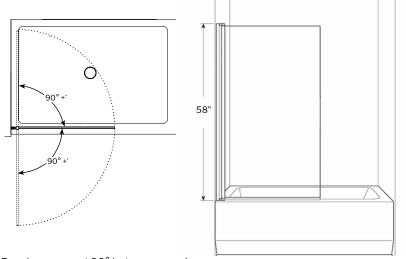


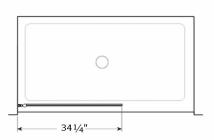
1/4" (6 mm) Tempered clear glass • 58" Height

PIVOT TUB PANEL 34

Panel 34 1/4" W x 58" H

MODEL	FINISH	PRICE
ESB34-11-40	Chrome	\$884
ESB34-25-40	Brushed Nickel	\$913
ESB34-33-40	Matte Black	\$939





*Panel can go past 90° but may come in contact with wall





Pivot glass panel

90° outward and 90° inward opening

 $\label{lem:reconstruction} \textbf{Reversible left or right side installation}$

1/4" (6mm) clear tempered glass

Tub panel height: 58"

US | 05-2024

Chrome, Brushed Nickel & Matte Black finishes







SAFETY PROTECTION (S.R.T.)

WHAT IS FLEURCOSEKUR* SAFETY PROTECTION (S.R.T.)?

FLEURCOSEKUR* SAFETY PROTECTION (S.R.T.) is a transparent film bonded directly onto the glass panel by means of an adhesive to improve safety by retaining the pieces together in the event of glass breakage.

WHAT ARE THE BENEFITS OF FLEURCOSEKUR* SAFETY PROTECTION (S.R.T.)?

FLEURCOSEKUR* SAFETY PROTECTION (S.R.T.) film provides an added layer of security for you and your family. In the event of an accident, FLEURCOSEKUR* SAFETY PROTECTION (S.R.T.) prevents the tempered glass door from shattering into thousands of pieces which could cause damage.

HOW IS FLEURCOSEKUR' SAFETY PROTECTION (S.R.T.) APPLIED?

Application is performed by a specialized machine.

The film is always installed on the exterior side of the panels as to not affect the Microtek® coating on the interior.

HOW DURABLE IS FLEURCOSEKUR* SAFETY PROTECTION (S.R.T.)?

FLEURCOSEKUR* SAFETY PROTECTION (S.R.T.) is very durable. It has been tested for long-term usage against chemicals and normal wear and meets the required standards.

HOW DO I CLEAN GLASS TREATED WITH FLEURCOSEKUR* SAFETY PROTECTION (S.R.T.)?

No abrasive materials should be used in cleaning a FLEURCOSEK $\bigcup \mathbb{R}^+$ SAFETY PROTECTION (S.R.T.) treated shower door. Cleaning with a damp cloth using a mixture of vinegar/mild soap with water is recommended.



22 US | 05-2024